

### Structured Product Details

Name	Trigger Phoenix Autocallable Securities linked to Nuance Communications Inc	
Issue Size	\$225,000	
Issue Price	\$10	
Term	12 Months	
Annualized Coup	on 10.05%	
Pricing Date	May 22, 2014	
Issue Date	May 28, 2014	
Valuation Date	May 22, 2015	
Maturity Date	June 1, 2015	
Issuer	UBS	
CDS Rate	9.04 bps	
Swap Rate	0.53%	
Reference Asset Initial Level Dividend Rate Implied Volatil	Nuance Communications Inc's stock \$15.58 0.00% ity 33.46%	
Fair Price at Issue	e \$9.62	

CUSIP SEC Link	90272K388 www.sec.gov/Archives/edgar/ data/1114446/00011144464000365/
	data/1114446/000111444614002365/
	stp1655948f 1fwp.htm

Report Prepared On: 11/19/14

# Trigger Phoenix Autocallable Securities linked to Nuance Communications Inc

## Description

UBS issued \$225,000 of Trigger Phoenix Autocallable Securities linked to Nuance Communications Inc on May 28, 2014 at \$10 per note.

Structured Products Research Report

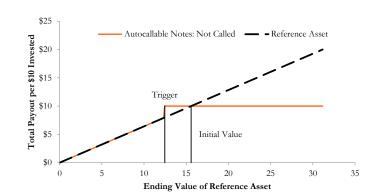
These 12-month notes are UBS-branded reverse convertible notes. On the bi-monthly coupon observation date, if the notes are not called back, they pay either bi-monthly coupon at an annualized rate of 10.05% if Nuance Communications Inc's stock price closes above the coupon barrier \$12.46, or no coupon if the stock price closes below the barrier. The first coupon observation date is July 22, 2014. This autocallable notes will be called back if the reference stock price on any bi-monthly call observation date after July 22, 2014 exceeds the initial stock price \$15.58. In this case, investors receive the principal plus any unpaid coupons. At maturity, the notes convert into shares of the reference security—0.64 share of Nuance Communications Inc's stock in this case—if the market value of the reference stock at the note's maturity is below the trigger price \$12.46 (80% of the reference asset on May 22, 2014). Otherwise, investors will receive the \$10 face value.

### Valuation

This note can be viewed as a combination of a zero-coupon note from UBS, a series of contingent coupon payments, and a short put option on the reference asset. For reasonable valuation inputs this note was worth \$9.62 per \$10 face value when it was issued on May 28, 2014, including \$9.97 for the present value of the zero-coupon note, (\$0.68) for the short put options, and \$0.33 for the present value of all future contingent coupon payments.

There is no active secondary market for most structured products. Structured products, including this note, therefore are much less liquid than simple stocks, bonds, notes and mutual funds. Investors are likely to receive less than the structured product's estimated market value if they try to sell the structured product prior to maturity. Our valuations do not incorporate this relative lack of liquidity and therefore should be considered an upper bound on the value of the structured product.

#### Payoff Curve at Maturity



The payoff diagram shows the final payoff of this note given Nuance Communications Inc's stock price (borizontal axis). For comparison, the dashed line shows the payoff if you invested in Nuance Communications Inc's stock directly.

## Related Research

#### **Research Papers:**

www.slcg.com/research.php

- "Are Structured Products Suitable for Retail Investors?" December 2006.
- *"Structured Products in the Aftermath of Lehman Brothers,"* November 2009.
- "What TiVo and JP Morgan Teach Us about Reverse Convertibles," June 2010.

### Mike Yan, Ph.D., FRM

Senior Financial Economist, SLCG (+1) 703.539.6780 MikeYan@slcg.com

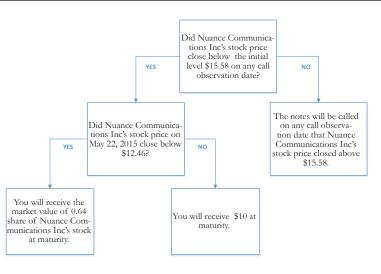
FIND SLCG STRUCTURED PRODUCTS RESEARCH AT www.SLCG.com

© 2012 SECURITIES LITIGATION & CONSULTING GROUP. ALL RIGHTS RESERVED. 3998 FAIR RIDGE DRIVE, SUITE 250, FAIRFAX, VA 22033 | MAIN (703) 246-9380 | INFO@SLCG.COM 100 WILSHIRE BLVD, SUITE 950, SANTA MONICA, CA 90401 | MAIN (310) 917-1075

#### Principal Payback Table

Nuance Communi- cations Inc's Stock	Note Payoff
\$0.00	\$0.00
\$1.56	\$1.00
\$3.12	\$2.00
\$4.67	\$3.00
\$6.23	\$4.00
\$7.79	\$5.00
\$9.35	\$6.00
\$10.91	\$7.00
\$12.46	\$10.00
\$14.02	\$10.00
\$15.58	\$10.00
\$17.14	\$10.00
\$18.70	\$10.00
\$20.25	\$10.00
\$21.81	\$10.00
\$23.37	\$10.00

#### Maturity Payoff Diagram



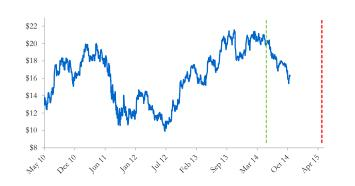
The contingent payoffs of this Trigger Phoenix Autocallable Security.

### Analysis

The 10.05% coupon rate on this Trigger Phoenix Autocallable Security is higher than those paid by UBS on its straight debts but, in addition to UBS's credit risk, investors bear the risk that, 1) the note may be called; 2) the note may pay zero coupon because of the coupon contingency; 3) and the note will be converted into shares of Nuance Communications Inc's stock when Nuance Communications Inc's stock is worth substantially less than the face value of the note.

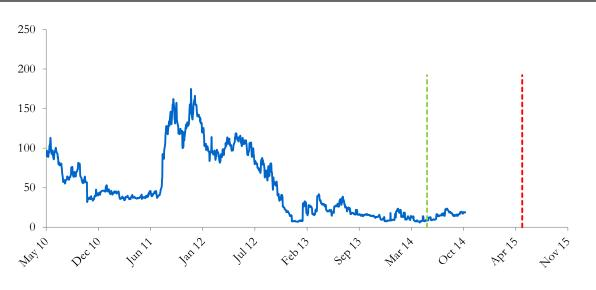
Investors purchasing these autocallable phoenix notes effectively sell contingent put options to UBS and post the note's issue price as collateral to secure satisfaction of the investors' obligations under the option contracts. UBS pays investors a contingent coupon that is part payment for the put options and part interest on the investors' posted collateral. This Trigger Phoenix Autocallable Security is fairly priced if and only if the difference between the contingent coupon and interest paid on UBS's straight debt equals the value of the contingent put options investors are giving to UBS. Whether this Trigger Phoenix Autocallable Security is identically equivalent to whether selling put options on the reference stock at the option premium being paid by UBS was suitable for the investor.

**UBS's Stock Price** 

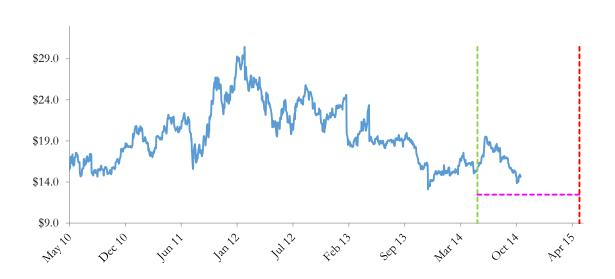


The graph above shows the adjusted closing price of the issuer UBS for the past several years. The stock price of the issuer is an indication of the financial strength of UBS. The adjusted price shown above incorporates any stock split, reverse stock split, etc.





Credit default swap (CDS) rates are the market price that investors require to bear credit risk of an issuer such as UBS. CDS rates are usually given in basis points (bps). One basis point equals 0.01%. Higher CDS rates reflect higher perceived credit risk, bigher required yields, and therefore lower market value of UBS's debt, including outstanding Trigger Phoenix Autocallable Security. Fluctuations in UBS's CDS rate impact the market value of the notes in the secondary market.



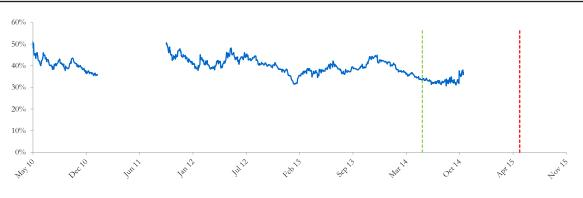
#### Nuance Communications Inc's Stock Price

The graph above shows the historical levels of Nuance Communications Inc's stock for the past several years. The final payoff of this note is determined by Nuance Communications Inc's stock price at maturity. Higher fluctuations in Nuance Communications Inc's stock price correspond to a greater uncertainty in the final payout of this Trigger Phoenix Autocallable Security.

#### **Realized Payoff**

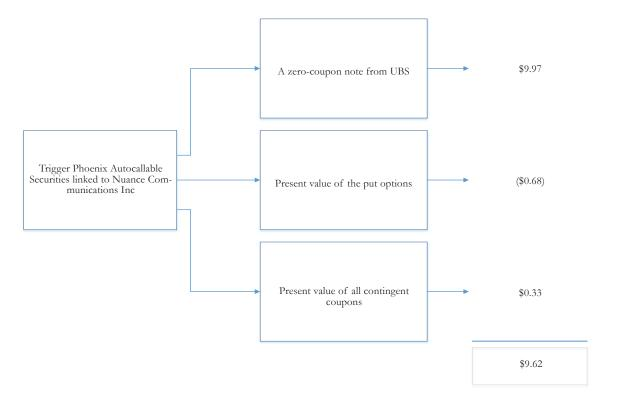
This note was early terminated on July 22, 2014 due to its automatic call feature. The Nuance Communications Inc's stock price on July 22, 2014 was \$17.74, higher than the initial level \$15.58. Investors received \$10 per note plus any unpaid coupons.

#### Reference Asset Nuance Communications Inc's Stock's Implied Volatility



The annualized implied volatility of Nuance Communications Inc's stock on May 22, 2014 was 33.46%, meaning that options contracts on Nuance Communications Inc's stock were trading at prices that reflect an expected annual volatility of 33.46%. The higher the implied volatility, the larger the expected fluctuations of Nuance Communications Inc's stock price and of the Note's market value during the life of the Notes.

#### Decomposition of this Trigger Phoenix Autocallable Security



This note can be decomposed into different components, and each component can be valued separately. The chart above shows the value of each component of this Trigger Phoenix Autocall-able Security.

Delta measures the sensitivity of the price of the note to the Nuance Communications Inc's stock price on May 22, 2014.
CDS rates can be considered a measure of the probability that an issuer will default over a certain period of time and the likely loss given a default. The lower the CDS rate, the lower the default probability. CDS rate is given in basis points (1 basis point equals 0.01%), and is considered as a market premium, on top of the risk-free rate, that investors require to insure against a potential default.
Fair price evaluation is based on the Black-Scholes model of the Nuance Communications Inc's stock on May 22, 2014.
Calculated payout at maturity is only an approximation, and may differ from actual payouts at maturity.
Our evaluation does not include any transaction fees, broker commissions, or liquidity discounts on the notes.

©2012 Securities Litigation and Consulting Group. All Rights Reserved. This research report and its contents are for informational and educational purposes only. The views and opinions on this document are those of the authors and should not be considered investment advice. Decisions based on information obtained from this document are your sole responsibility, and before making any decision on the basis of this information, you should consider whether the information is appropriate in light of your particular investment needs, objectives and financial circumstances. Investors should seek financial advice regarding the suitability of investing in any securities or following any investment strategies.