

Structured Product Details

Name Trigger Yield Optimization Notes linked to Facebook Inc

Issue Size Issue Price \$59.72 Term 12 Months **Annualized Coupon** 11.53% April 16, 2014 April 22, 2014 **Pricing Date** Issue Date Valuation Date April 22, 2015 April 27, 2015 Maturity Date UBS Issuer CDS Rate 7.53 bps 0.55% Swap Rate

Reference Asset Facebook Inc's stock

Initial Level \$59.72
Trigger Price \$47.78
Conversion Price TBD
Dividend Rate 0.00%
Implied Volatility 45.10%
Delta¹ 0.44

Fair Price at Issue \$56.75

CUSIP 90272F405 SEC Link www.sec.gov/Archives/edgar/ data/1114446/000111444614001795/ stp1611813f_1fwp.htm

Related Research

Research Papers:

www.slcg.com/research.php

- "Are Structured Products Suitable for Retail Investors?" December 2006.
- "Structured Products in the Aftermath of Lehman Brothers," November 2009.
- 'What TiVo and JP Morgan Teach Us about Reverse Convertibles," June 2010.

Trigger Yield Optimization Notes linked to Facebook Inc

Description

Report Prepared On: 11/19/14

UBS issued \$99,971 of Trigger Yield Optimization Notes linked to Facebook Inc on April 22, 2014 at \$59.72 per note.

These notes are UBS-branded single observation reverse convertibles. Single observation reverse convertibles pay periodic interest coupons and at maturity convert into shares of the reference security if the price of the reference security at the notes' maturity is below the trigger price determined when the notes were issued.

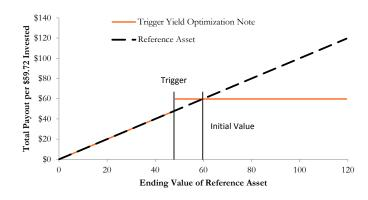
These 12-month notes pay monthly coupons at an annualized rate of 11.53%. In addition to the monthly coupons, on April 27, 2015 investors will receive the market value of one share of Facebook Inc's stock if on April 22, 2015 Facebook Inc's stock closes below \$47.78 (80% of Facebook Inc's stock price on April 16, 2014). Otherwise, investors will receive the \$59.72 face value per note.

Valuation

This UBS single observation reverse convertible linked to Facebook Inc's stock can be valued as a combination of a note from UBS and a short European out-of-the-money cash-or-nothing binary put option, and a short European out-of-the-money put option on Facebook Inc's stock. For reasonable valuation inputs this note was worth \$56.75 per \$59.72 when it was issued on April 22, 2014 because investors were effectively being paid only \$6.50 for giving UBS options which were worth \$9.46.

There is no active secondary market for most structured products. Structured products, including this note, therefore are much less liquid than simple stocks, bonds, notes and mutual funds. Investors are likely to receive less than the structured product's estimated market value if they try to sell the structured product prior to maturity. Our valuations do not incorporate this relative lack of liquidity and therefore should be considered an upper bound on the value of the structured product.

Payoff Curve at Maturity



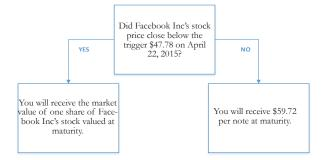
The payoff diagram shows the final payoff of this note given Facebook Inc's stock price (horizontal axis). For comparison, the dashed line shows the payoff if you invested in Facebook Inc's stock directly.

Mike Yan, Ph.D., FRM

Senior Financial Economist, SLCG (+1) 703.539.6780 MikeYan@slcg.com

Maturity Payoff Diagram

Facebook Inc's Stock	Note Payoff
\$0.00	\$0.00
\$5.97	\$5.97
\$11.94	\$11.94
\$17.92	\$17.92
\$23.89	\$23.89
\$29.86	\$29.86
\$35.83	\$35.83
\$41.80	\$41.80
\$47.78	\$47.78
\$53.75	\$59.72
\$59.72	\$59.72
\$65.69	\$59.72
\$71.66	\$59.72
\$77.64	\$59.72
\$83.61	\$59.72
\$89.58	\$59.72



The contingent payoffs of this Trigger Yield Optimization Note.

Analysis

This single observation reverse convertible's 11.53% coupon rate is higher than the yield UBS paid on its straight debt but, in addition to UBS's credit risk, investors bear the risk that they will receive shares of Facebook Inc's stock when those shares are worth substantially less than the face value of the note at maturity.

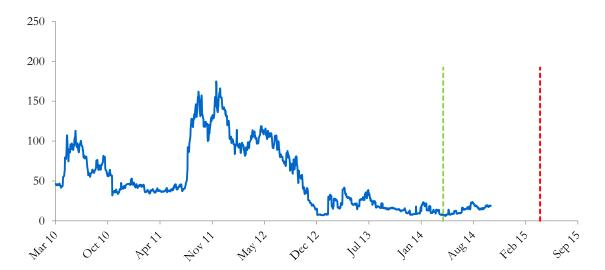
Investors purchasing these reverse convertibles effectively sell put options to UBS and post the note's issue price as collateral to secure satisfaction of the investors' obligations under the option contracts. UBS pays investors a "coupon" that is part payment for the put options and part interest on the investors' posted collateral. This reverse convertible is fairly priced if and only if the difference between the reverse convertible's "coupon rate" and interest paid on UBS's straight debt equals the value of the put option investors are giving to UBS. Whether this reverse convertible is suitable or not is identically equivalent to whether selling put options on the reference stock at the option premium being paid by UBS was suitable for the investor.

UBS's Stock Price



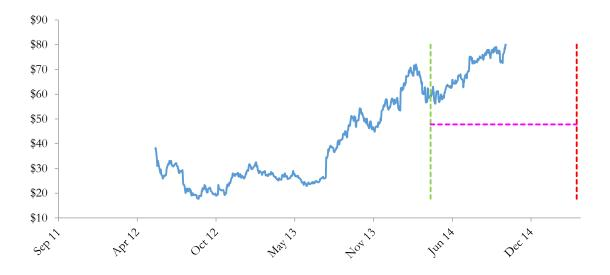
The graph above shows the adjusted closing price of the issuer UBS for the past several years. The stock price of the issuer is an indication of the financial strength of UBS. The adjusted price shown above incorporates any stock split, reverse stock split, etc.

UBS's CDS Rate



Credit default swap (CDS) rates are the market price that investors require to bear credit risk of an issuer such as UBS. CDS rates are usually given in basis points (bps). One basis point equals 0.01%. Higher CDS rates reflect higher perceived credit risk, higher required yields, and therefore lower market value of UBS's debt, including outstanding Trigger Yield Optimization Note. Fluctuations in UBS's CDS rate impact the market value of the notes in the secondary market.

Facebook Inc's Stock Price

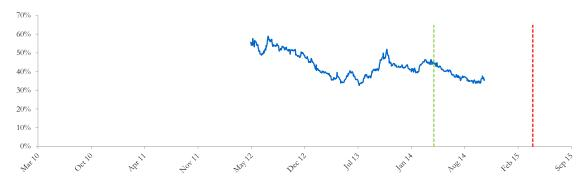


The graph above shows the historical levels of Facebook Inc's stock for the past several years. The final payoff of this note is determined by Facebook Inc's stock price at maturity. Higher fluctuations in Facebook Inc's stock price correspond to a greater uncertainty in the final payout of this Trigger Yield Optimization Note.

Realized Payoff

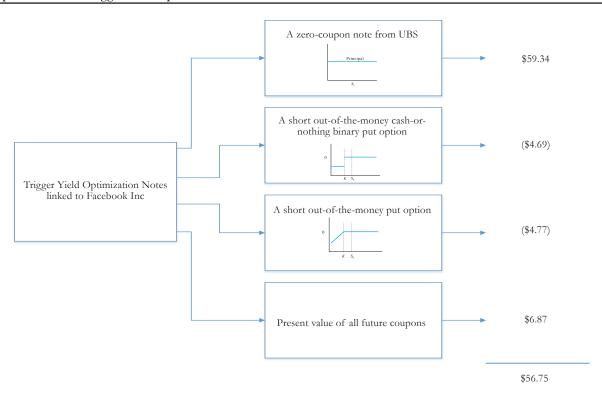
This product will mature on April 27, 2015.

Reference Asset Facebook Inc's Stock's Implied Volatility



The annualized implied volatility of Facebook Inc's stock on April 16, 2014 was 45.10%, meaning that options contracts on Facebook Inc's stock were trading at prices that reflect an expected annual volatility of 45.10%. The higher the implied volatility, the larger the expected fluctuations of Facebook Inc's stock price and of the Note's market value during the life of the Notes.

Decomposition of this Trigger Yield Optimization Note



This note can be decomposed into different components, and each component can be valued separately. The chart above shows the value of each component of this Trigger Yield Optimization Note.

- 1. Delta measures the sensitivity of the price of the note to the Facebook Inc's stock price on April 16, 2014.
 2. CDS rates can be considered a measure of the probability that an issuer will default over a certain period of time and the likely loss given a default. The lower the CDS rate, the lower the default probability. CDS rate is given in basis points (1 basis point equals 0.01%), and is considered as a market premium, on top of the risk-free rate, that investors require to insure against a potential default.
 3. Fair price evaluation is based on the Black-Scholes model of the Facebook Inc's stock on April 16, 2014.
 4. Calculated payout at maturity is only an approximation, and may differ from actual payouts at maturity.
 5. Our evaluation does not include any transaction fees, broker commissions, or liquidity discounts on the notes.