

Structured Product Details

Name Trigger Yield Optimization Notes linked to Anadarko Petroleum

Corp.

 Issue Size
 \$114,761

 Issue Price
 \$60.56

 Term
 12 Months

 Annualized Coupon
 9.94%

 Pricing Date
 June 21, 2012

 Issue Date
 June 26, 2012

 Valuation Date
 June 21, 2013

 Maturity Date
 June 26, 2013

 Issuer
 UBS

 CDS Rate
 108.05 bps

 Swap Rate
 1.07%

Reference Asset

Initial Level
Trigger Price
Conversion Price
Dividend Rate
Implied Volatility
Delta¹

Anadarko Petroleum
Corp.'s stock
\$60.56

\$45.42

TBD
TBD
0.59%
41.45%
0.39

Fair Price at Issue \$57.47

CUSIP 90268X766 SEC Link www.sec.gov/Archives/edgar/ data/1114446/000111444612007073/ stp494129f_1fwp.htm

Related Research

Research Papers:

www.slcg.com/research.php

- "Are Structured Products Suitable for Retail Investors?" December 2006.
- "Structured Products in the Aftermath of Lehman Brothers," November 2009.
- "What TiVo and JP Morgan Teach Us about Reverse Convertibles," June 2010.

Trigger Yield Optimization Notes linked to Anadarko Petroleum Corp.

Description

Report Prepared On: 02/02/13

UBS issued \$114,761 of Trigger Yield Optimization Notes linked to Anadarko Petroleum Corp. on June 26, 2012 at \$60.56 per note.

These notes are UBS-branded single observation reverse convertibles. Single observation reverse convertibles pay periodic interest coupons and at maturity convert into shares of the reference security if the price of the reference security at the notes' maturity is below the trigger price determined when the notes were issued.

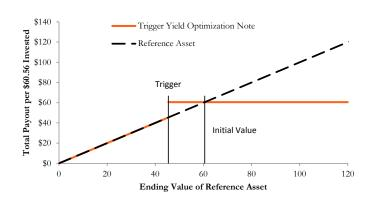
These 12-month notes pay monthly coupons at an annualized rate of 9.94%. In addition to the monthly coupons, on June 26, 2013 investors will receive the market value of one share of Anadarko Petroleum Corp.'s stock if on June 21, 2013 Anadarko Petroleum Corp.'s stock closes below \$45.42 (75% of Anadarko Petroleum Corp.'s stock price on June 21, 2012). Otherwise, investors will receive the \$60.56 face value per note.

Valuation

This UBS single observation reverse convertible linked to Anadarko Petroleum Corp.'s stock can be valued as a combination of a note from UBS and a short European out-of-the-money cash-or-nothing binary put option, and a short European out-of-the-money put option on Anadarko Petroleum Corp.'s stock. For reasonable valuation inputs this note was worth \$57.47 per \$60.56 when it was issued on June 26, 2012 because investors were effectively being paid only \$4.67 for giving UBS options which were worth \$7.76.

There is no active secondary market for most structured products. Structured products, including this note, therefore are much less liquid than simple stocks, bonds, notes and mutual funds. Investors are likely to receive less than the structured product's estimated market value if they try to sell the structured product prior to maturity. Our valuations do not incorporate this relative lack of liquidity and therefore should be considered an upper bound on the value of the structured product.

Payoff Curve at Maturity



The payoff diagram shows the final payoff of this note given Anadarko Petroleum Corp.'s stock price (horizontal axis). For comparison, the dashed line shows the payoff if you invested in Anadarko Petroleum Corp.'s stock directly.


Mike Yan, Ph.D., Senior Financial Economist, SLCG (+1) 703.539.6780

MikeYan@slcg.com

Principal Payback Table

Anadarko Petro- leum Corp.'s Stock	Note Payoff
\$0.00	\$0.00
\$6.06	\$6.06
\$12.11	\$12.11
\$ 18.17	\$18.17
\$24.22	\$24.22
\$30.28	\$30.28
\$36.34	\$36.34
\$42.39	\$42.39
\$48.45	\$60.56
\$54.50	\$60.56
\$60.56	\$60.56
\$66.62	\$60.56
\$72.67	\$60.56
\$78.73	\$60.56
\$84.78	\$60.56
\$90.84	\$60.56

Maturity Payoff Diagram



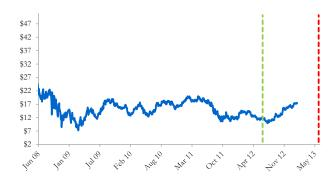
The contingent payoffs of this Trigger Yield Optimization Note.

Analysis

This single observation reverse convertible's 9.94% coupon rate is higher than the yield UBS paid on its straight debt but, in addition to UBS's credit risk, investors bear the risk that they will receive shares of Anadarko Petroleum Corp.'s stock when those shares are worth substantially less than the face value of the note at maturity.

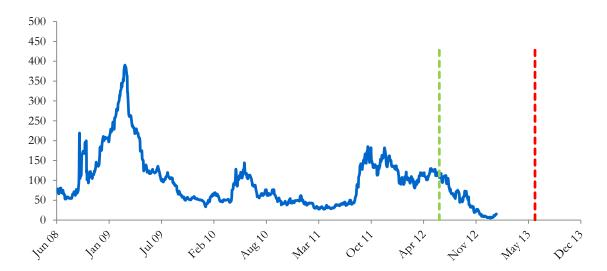
Investors purchasing these reverse convertibles effectively sell put options to UBS and post the note's issue price as collateral to secure satisfaction of the investors' obligations under the option contracts. UBS pays investors a "coupon" that is part payment for the put options and part interest on the investors' posted collateral. This reverse convertible is fairly priced if and only if the difference between the reverse convertible's "coupon rate" and interest paid on UBS's straight debt equals the value of the put option investors are giving to UBS. Whether this reverse convertible is suitable or not is identically equivalent to whether selling put options on the reference stock at the option premium being paid by UBS was suitable for the investor.

UBS's Stock Price



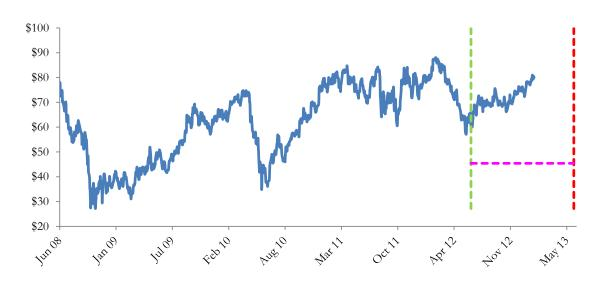
The graph above shows the adjusted closing price of the issuer UBS for the past several years. The stock price of the issuer is an indication of the financial strength of UBS. The adjusted price shown above incorporates any stock split, reverse stock split, etc.

UBS's CDS Rate



Credit default swap (CDS) rates are the market price that investors require to bear credit risk of an issuer such as UBS. CDS rates are usually given in basis points (bps). One basis point equals 0.01%. Higher CDS rates reflect higher perceived credit risk, higher required yields, and therefore lower market value of UBS's debt, including outstanding Trigger Yield Optimization Note. Fluctuations in UBS's CDS rate impact the market value of the notes in the secondary market.

Anadarko Petroleum Corp.'s Stock Price

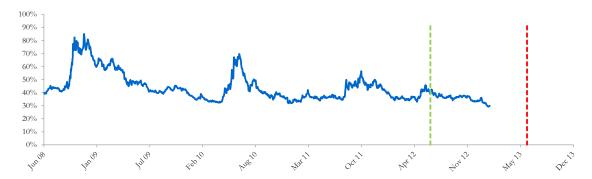


The graph above shows the historical levels of Anadarko Petroleum Corp.'s stock for the past several years. The final payoff of this note is determined by Anadarko Petroleum Corp.'s stock price at maturity. Higher fluctuations in Anadarko Petroleum Corp.'s stock price correspond to a greater uncertainty in the final payout of this Trigger Yield Optimization Note.

Realized Payoff

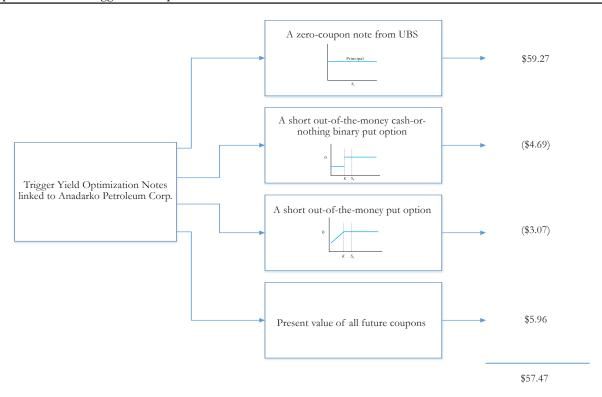
This product will mature on June 26, 2013.

Reference Asset Anadarko Petroleum Corp.'s Stock's Implied Volatility



The annualized implied volatility of Anadarko Petroleum Corp.'s stock on June 21, 2012 was 41.45%, meaning that options contracts on Anadarko Petroleum Corp.'s stock were trading at prices that reflect an expected annual volatility of 41.45%. The higher the implied volatility, the larger the expected fluctuations of Anadarko Petroleum Corp.'s stock price and of the Note's market value during the life of the Notes.

Decomposition of this Trigger Yield Optimization Note



This note can be decomposed into different components, and each component can be valued separately. The chart above shows the value of each component of this Trigger Yield Optimization Note.

- 1. Delta measures the sensitivity of the price of the note to the Anadarko Petroleum Corp.'s stock price on June 21, 2012.

 2. CDS rates can be considered a measure of the probability that an issuer will default over a certain period of time and the likely loss given a default. The lower the CDS rate, the lower the default probability. CDS rate is given in basis points (1 basis point equals 0.01%), and is considered as a market premium, on top of the risk-free rate, that investors require to insure against a potential default.

 3. Fair price evaluation is based on the Black-Scholes model of the Anadarko Petroleum Corp.'s stock on June 21, 2012.

 4. Calculated payout at maturity is only an approximation, and may differ from actual payouts at maturity.

 5. Our evaluation does not include any transaction fees, broker commissions, or liquidity discounts on the notes.