



Structured Product Details

Name Trigger Phoenix Autocallable Optimization Securities linked to Halliburton Company

 Issue Size
 \$280,000

 Issue Price
 \$10

 Term
 12 Months

 Annualized Coupon
 16.72%

Pricing DateDecember 21, 2011Issue DateDecember 27, 2011Valuation DateDecember 21, 2012Maturity DateDecember 31, 2012

 Issuer
 UBS

 CDS Rate
 140.58 bps

 Swap Rate
 1.12%

Reference Asset

Initial Level
Dividend Rate
Implied Volatility

Halliburton Company's stock

\$33.73

1.06%
49.84%
49.84%

Fair Price at Issue \$9.72

CUSIP 90267V233 SEC Link www.sec.gov/Archives/edgar/ data/1114446/000111444611013783/ stp348033_1fvp.htm

Related Research

Research Papers:

www.slcg.com/research.php

- "Are Structured Products Suitable for Retail Investors?" December 2006.
- "Structured Products in the Aftermath of Lehman Brothers," November 2009.
- "What TiVo and JP Morgan Teach Us about Reverse Convertibles," June 2010.

Olivia Wang, Ph.D., Senior Financial Economist, SLCG (+1) 703.539.6770 OliviaWang@slcg.com

Trigger Phoenix Autocallable Optimization Securities linked to Halliburton Company

Description

Report Prepared On: 10/25/12

UBS issued \$280,000 of Trigger Phoenix Autocallable Optimization Securities linked to Halliburton Company on December 27, 2011 at \$10 per note.

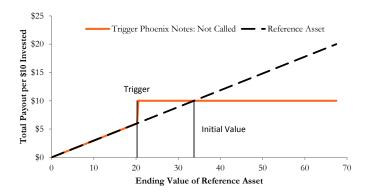
These 12-month notes are UBS-branded reverse convertible notes. On the bi-monthly coupon observation date, if the notes are not called back, they pay either bi-monthly coupon at an annualized rate of 16.72% if Halliburton Company's stock price closes above the coupon barrier \$20.24, or no coupon if the stock price closes below the barrier. The first coupon observation date is February 21, 2012. This Trigger Phoenix Autocallable Optimization Security will be called back if the reference stock price on any bi-monthly call observation date after February 21, 2012 exceeds the initial stock price. In this case, investors receive the principal plus any unpaid coupons. At maturity, the notes convert into shares of the reference security—0.30 share of Halliburton Company's stock in this case—if the market value of the reference stock at the note's maturity is below the trigger price \$20.24 (60% of Halliburton Company's stock price on December 21, 2011). Otherwise, investors will receive the \$10 face value.

Valuation

This UBS Trigger Phoenix Autocallable Optimization Securities linked to Halliburton Company can be viewed as a combination of a zero-coupon note from UBS, a series of contingent coupon payments, and a short put option on Halliburton Company's stock. For reasonable valuation inputs this note was worth \$9.72 per \$10 face value when it was issued on December 27, 2011, including \$9.88 for the present value of the zero-coupon note, (\$0.83) for the short put options, and \$0.67 for the present value of all future contingent coupon payments.

There is no active secondary market for most structured products. Structured products, including this note, therefore are much less liquid than simple stocks, bonds, notes and mutual funds. Investors are likely to receive less than the structured product's estimated market value if they try to sell the structured product prior to maturity. Our valuations do not incorporate this relative lack of liquidity and therefore should be considered an upper bound on the value of the structured product.

Payoff Curve at Maturity

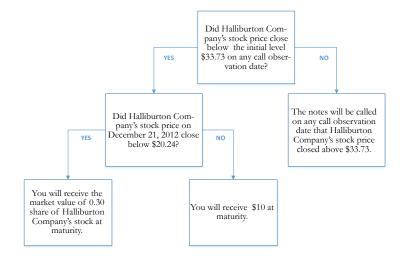


The payoff diagram shows the final payoff of this note given Halliburton Company's stock price (horizontal axis). For comparison, the dashed line shows the payoff if you invested in Halliburton Company's stock directly.

Principal Payback Table

| Halliburton Com- pany's Stock | Note Payoff |
|----------------------------------|-------------|
| \$0.00 | \$0.00 |
| \$3.37 | \$1.00 |
| \$6.75 | \$2.00 |
| \$10.12 | \$3.00 |
| \$13.49 | \$4.00 |
| \$ 16.87 | \$5.00 |
| \$20.24 | \$6.00 |
| \$23.61 | \$10.00 |
| \$26.98 | \$10.00 |
| \$30.36 | \$10.00 |
| \$33.73 | \$10.00 |
| \$37.10 | \$10.00 |
| \$40.48 | \$10.00 |
| \$43.85 | \$10.00 |
| \$47.22 | \$10.00 |
| \$50.60 | \$10.00 |

Maturity Payoff Diagram



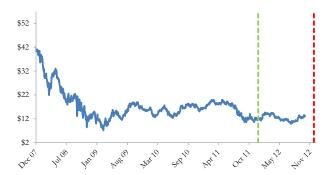
The contingent payoffs of this Trigger Phoenix Autocallable Optimization Security.

Analysis

The 16.72% coupon rate on this Trigger Phoenix Autocallable Optimization Security is higher than those paid by UBS on its straight debts but, in addition to UBS's credit risk, investors bear the risk that, 1) the note may be called; 2) the note may pay zero coupon because of the coupon contingency; 3) and the note will be converted into shares of Haliburton Company's stock when Halliburton Company's stock is worth substantially less than the face value of the note.

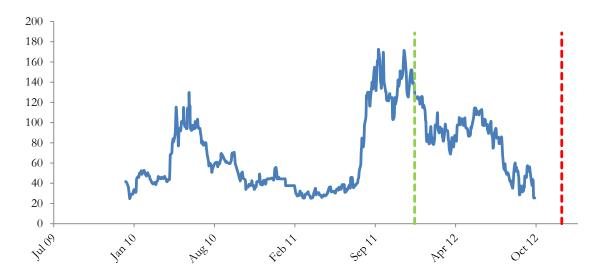
Investors purchasing these autocallable phoenix notes effectively sell contingent put options to UBS and post the note's issue price as collateral to secure satisfaction of the investors' obligations under the option contracts. UBS pays investors a contingent coupon that is part payment for the put options and part interest on the investors' posted collateral. This Trigger Phoenix Autocallable Optimization Security is fairly priced if and only if the difference between the contingent coupon and interest paid on UBS's straight debt equals the value of the contingent put options investors are giving to UBS. Whether this Trigger Phoenix Autocallable Optimization Security is suitable or not is identically equivalent to whether selling put options on the reference stock at the option premium being paid by UBS was suitable for the investor.

UBS's Stock Price



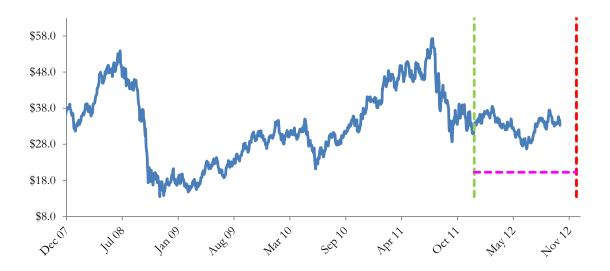
The graph above shows the adjusted closing price of the issuer UBS for the past several years. The stock price of the issuer is an indication of the financial strength of UBS. The adjusted price shown above incorporates any stock split, reverse stock split, etc.

UBS's CDS Rate



Credit default swap (CDS) rates are the market price that investors require to bear credit risk of an issuer such as UBS. CDS rates are usually given in basis points (bps). One basis point equals 0.01%. Higher CDS rates reflect higher perceived credit risk, higher required yields, and therefore lower market value of UBS's debt, including outstanding Trigger Phoenix Autocallable Optimization Security. Fluctuations in UBS's CDS rate impact the market value of the notes in the secondary market.

Halliburton Company's Stock Price

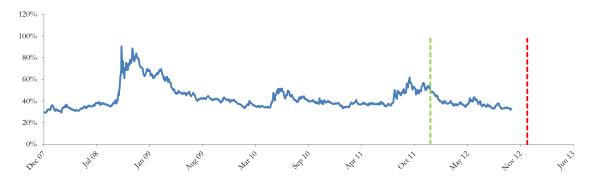


The graph above shows the historical levels of Halliburton Company's stock for the past several years. The final payoff of this note is determined by Halliburton Company's stock price at maturity. Higher fluctuations in Halliburton Company's stock price correspond to a greater uncertainty in the final payout of this Trigger Phoenix Autocallable Optimization Security.

Realized Payoff

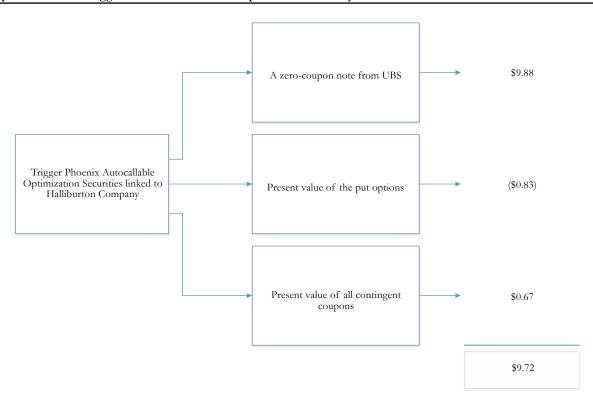
This note was early terminated on February 21, 2012 due to its automatic call feature. The Halliburton Company's stock price on February 21, 2012 was \$37.03, higher than the initial level \$33.73. Investors received \$10 per note plus any unpaid coupons.

Reference Asset Halliburton Company's Stock's Implied Volatility



The annualized implied volatility of Halliburton Company's stock on December 21, 2011 was 49.84%, meaning that options contracts on Halliburton Company's stock were trading at prices that reflect an expected annual volatility of 49.84%. The higher the implied volatility, the larger the expected fluctuations of Halliburton Company's stock price and of the Note's market value during the life of the Notes.

Decomposition of this Trigger Phoenix Autocallable Optimization Security



This note can be decomposed into different components, and each component can be valued separately. The chart above shows the value of each component of this Trigger Phoenix Autocallable Optimization Security.

- Delta measures the sensitivity of the price of the note to the Halliburton Company's stock price on December 21, 2011.
 CDS rates can be considered a measure of the probability that an issuer will default over a certain period of time and the likely loss given a default. The lower the CDS rate, the lower the default probability. CDS rate is given in basis points (1 basis point equals 0.01%), and is considered as a market premium, on top of the risk-free rate, that investors require to insure against a potential default.
 Fair price evaluation is based on the Black-Scholes model of the Halliburton Company's stock on December 21, 2011.
 Calculated payout at maturity is only an approximation, and may differ from actual payouts at maturity.
 Our evaluation does not include any transaction fees, broker commissions, or liquidity discounts on the notes.