

## Structured Product Details

Name	Reverse Exchangeable Notes linked to Goodrich Petroleum Corporation
Issue Size	\$1.00 million
Issue Price	\$1,000
Term	3 Months
Annualized Coup	12.00%
Pricing Date	June 6, 2011
Issue Date	June 9, 2011
Valuation Date	September 6, 2011
Maturity Date	September 9, 2011
Issuer	JPMorgan
CDS Rate	18.27 bps
Swap Rate	0.25%
Reference Asset Initial Level Conversion Pr Trigger Price Dividend Rate Implied Volati Delta <sup>1</sup>	\$12.15 0.00%
Fair Price at Issu	e \$996.05
Realized Return	12.57%
CUSIP SEC Link	48125XUK0 www.scc.gov/Archives/edgar/ data/19617/000089109211003823/ e43955_424b2.htm

Structured Products Research Report

Report Prepared On: 10/29/12

# **Reverse Exchangeable Notes linked to Goodrich Petroleum Corporation**

## Description

JPMorgan issued \$1.00 million of Reverse Exchangeable Notes linked to Goodrich Petroleum Corporation on June 9, 2011 at \$1,000 per note.

These notes are JPMorgan-branded reverse convertibles. Reverse convertibles pay periodic interest coupons and at maturity convert into shares of the reference security if the price of the reference stock at the notes' maturity is below its price when the notes were issued and had closed below a specified "trigger" during the term of the notes.

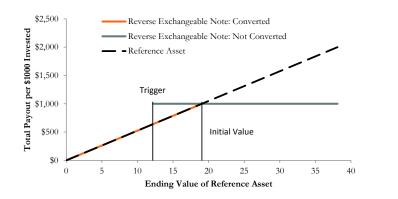
These 3-month notes pay monthly coupons at an annualized rate of 12.00%. In addition to the monthly coupons, at maturity on September 9, 2011 investors will receive the market value of 52.49 shares of Goodrich Petroleum Corporation's stock price closes below \$19.05 (Goodrich Petroleum Corporation's stock price closes below \$19.05 (Goodrich Petroleum Corporation's stock price on June 6, 2011) and had ever closed at or below \$12.15 during the term of the notes. Otherwise, investors will receive the \$1,000 face value per note.

# Valuation

This JPMorgan reverse convertible linked to Goodrich Petroleum Corporation's stock can be valued as a combination of a note from JPMorgan and a short down-and-in, at-themoney put option on Goodrich Petroleum Corporation's stock. For reasonable valuation inputs this note was worth \$996.05 per \$1,000 when it was issued on June 9, 2011 because investors were effectively being paid only \$28.89 for giving JPMorgan an option which was worth \$32.84.

There is no active secondary market for most structured products. Structured products, including this note, therefore are much less liquid than simple stocks, bonds, notes and mutual funds. Investors are likely to receive less than the structured product's estimated market value if they try to sell the structured product prior to maturity. Our valuations do not incorporate this relative lack of liquidity and therefore should be considered an upper bound on the value of the structured product.

### Payoff Curve at Maturity



The payoff diagram shows the final payoff of this note given Goodrich Petroleum Corporation's stock price (horizontal axis). For comparison, the dashed line shows the payoff if you invested in Goodrich Petroleum Corporation's stock directly.

Director, SLČG (+1) 703.890.0741 GengDeng@slcg.com

Geng Deng, Ph.D., FRM

FIND SLCG STRUCTURED PRODUCTS RESEARCH AT www.SLCG.com © 2012 SECURITIES LITIGATION & CONSULTING GROUP. ALL RIGHTS RESERVED. 3998 FAIR RIDGE DRIVE, SUITE 250, FAIRFAX, VA 22033 | MAIN (703) 246-9380 | INFO@SLCG.COM 100 WILSHIRE BLVD, SUITE 950, SANTA MONICA, CA 90401 | MAIN (310) 917-1075

### **Related Research**

#### **Research Papers:**

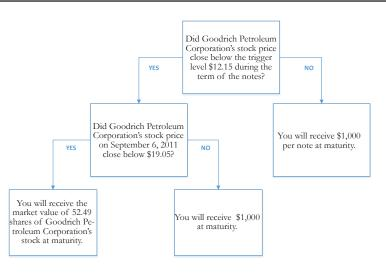
www.slcg.com/research.php

- "Are Structured Products Suitable for Retail Investors?" December 2006.
- *"Structured Products in the Aftermath of Lehman Brothers,"* November 2009.
- "What TiVo and JP Morgan Teach Us about Reverse Convertibles," June 2010.

#### Principal Payback Table

Goodrich Petroleum Corpora- tion's Stock	Converted Note Payoff	Non-Con- verted Note Payoff
\$0.00	\$0.00	
\$1.91	\$100.00	
\$3.81	\$200.00	
\$5.72	\$300.00	
\$7.62	\$400.00	
\$9.53	\$500.00	
\$11.43	\$600.00	
\$13.34	\$700.00	\$1,000.00
\$15.24	\$800.00	\$1,000.00
\$17.15	\$900.00	\$1,000.00
\$19.05	\$1,000.00	\$1,000.00
\$20.96	\$1,000.00	\$1,000.00
\$22.86	\$1,000.00	\$1,000.00
\$24.77	\$1,000.00	\$1,000.00
\$26.67	\$1,000.00	\$1,000.00
\$28.58	\$1,000.00	\$1,000.00

#### Maturity Payoff Diagram



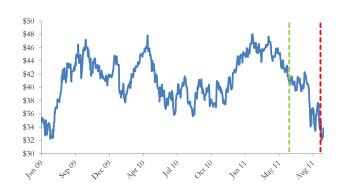
The contingent payoffs of this Reverse Exchangeable Note.

### Analysis

This reverse convertible's 12.00% coupon rate is higher than the yield JPMorgan paid on its straight debt but, in addition to JPMorgan's credit risk, investors bear the risk that they will receive shares of Goodrich Petroleum Corporation's stock when they are worth substantially less than the face value of the note at maturity.

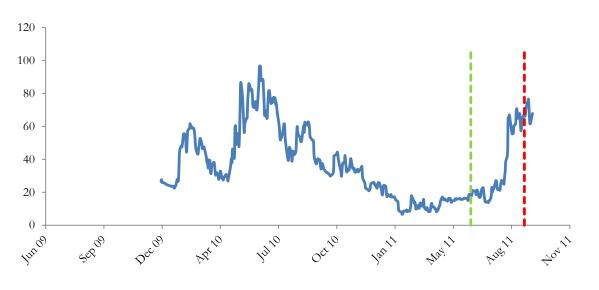
Investors purchasing reverse convertibles effectively sell put options to JPMorgan and post the note's issue price as collateral to secure satisfaction of the investors' obligations under the option contracts. JPMorgan pays investors a "coupon" that is part payment for the put options and part interest on the investors' posted collateral. This reverse convertible is fairly priced if and only if the excess of the reverse convertible's "coupon rate" above the interest JPMorgan pays on its straight debt equals the value of the put option investors are giving to JPMorgan. Whether the reverse convertible is suitable or not is equivalent to whether selling put options on the reference stock at the option premium being paid by JPMorgan was suitable for the investor.

#### JPMorgan's Stock Price

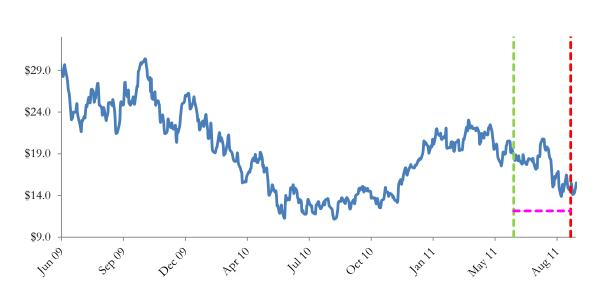


The graph above shows the adjusted closing price of the issuer JPMorgan for the past several years. The stock price of the issuer is an indication of the financial strength of JPMorgan. The adjusted price shown above incorporates any stock split, reverse stock split, etc.

#### JPMorgan's CDS Rate



Credit default swap (CDS) rates are the market price that investors require to bear credit risk of an issuer such as JPMorgan. CDS rates are usually given in basis points (bps). One basis point equals 0.01%. Higher CDS rates reflect higher perceived credit risk, higher required yields, and therefore lower market value of JPMorgan's debt, including outstanding Reverse Exchangeable Note. Fluctuations in JPMorgan's CDS rate impact the market value of the notes in the secondary market.



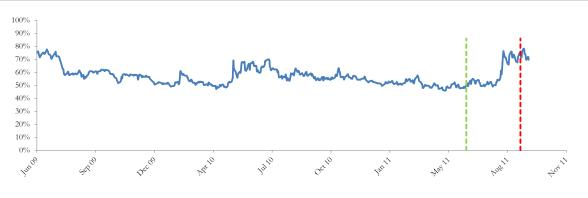
#### Goodrich Petroleum Corporation's Stock Price

The graph above shows the historical levels of Goodrich Petroleum Corporation's stock for the past several years. The final payoff of this note is determined by Goodrich Petroleum Corporation's stock price correspond to a greater uncertainty in the final payout of this Reverse Exchangeable Note.

#### **Realized Payoff**

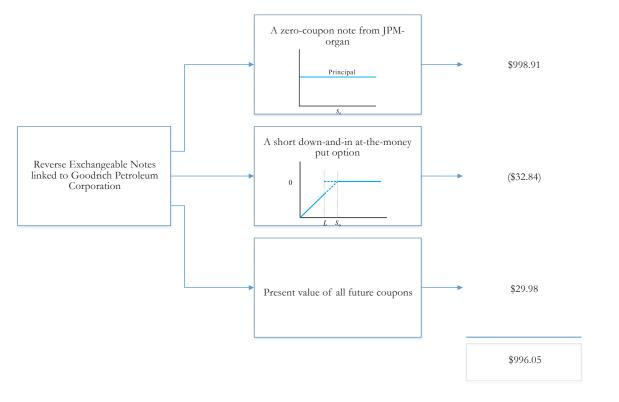
This note matured on September 9, 2011 and investors received \$1,000.00 per note.

#### Reference Asset Goodrich Petroleum Corporation's Stock's Implied Volatility



The annualized implied volatility of Goodrich Petroleum Corporation's stock on June 6, 2011 was 50.15%, meaning that options contracts on Goodrich Petroleum Corporation's stock were trading at prices that reflect an expected annual volatility of 50.15%. The higher the implied volatility, the larger the expected fluctuations of Goodrich Petroleum Corporation's stock price and of the Note's market value during the life of the Notes.

#### Decomposition of this Reverse Exchangeable Note



This note can be decomposed into different components, and each component can be valued separately. The chart above shows the value of each component of this Reverse Exchangeable Note.

- Delta measures the sensitivity of the price of the note to the Goodrich Petroleum Corporation's stock price on June 6, 2011.
  CDS rates can be considered a measure of the probability that an issuer will default over a certain period of time and the likely loss given a default. The lower the CDS rate, the lower the default probability. CDS rate is given in basis points (1 basis point equals 0.01%), and is considered as a market premium, on top of the risk-free rate, that investors require to insure against a potential default.
  Fair price evaluation is based on the Black-Scholes model of the Goodrich Petroleum Corporation's stock on June 6, 2011.
  Calculated payout at maturity is only an approximation, and may differ from actual payouts at maturity.
  Our evaluation does not include any transaction fees, broker commissions, or liquidity discounts on the notes.

©2012 Securities Litigation and Consulting Group. All Rights Reserved. This research report and its contents are for informational and educational purposes only. The views and opinions on this document are those of the authors and should not be considered investment advice. Decisions based on information obtained from this document are your sole responsibility, and before making any decision on the basis of this information, you should consider whether the information is appropriate in light of your particular investment needs, objectives and financial circumstances. Investors should seek financial advice regarding the suitability of investing in any securities or following any investment strategies.