

Structured Product Details

Part	Buffered Accelerated Market icipation Securities linked to hares FTSE China 25 Index Fund \$2.90 million \$1,000 18 Months 0.00%
Pricing Date Issue Date Valuation Date Maturity Date	December 19, 2012 December 24, 2012 June 19, 2014 June 24, 2014
Issuer CDS Rate Swap Rate	HSBC 42.28 bps 0.62%
Reference Asset Initial Level Dividend Rate Implied Volatility Delta ¹	iShares FTSE China 25 Index Fund \$39.48 2.35% 7 24.20% 0.51
Fair Price at Issue CUSIP SEC Link	\$958.74 40432X4V0 www.scc.gov/Archives/edgar/ data/83246/000114420412069246/ v796161_424b2.htm

Report Prepared On: 08/02/13

Buffered Accelerated Market Participation Securities linked to iShares FTSE China 25 Index Fund

Structured Products Research Report

Description

HSBC issued \$2.90 million of Buffered Accelerated Market Participation Securities linked to iShares FTSE China 25 Index Fund on December 24, 2012 at \$1,000 per note.

These notes are HSBC-branded Buffered PLUS securities that do not pay periodic coupons, but instead pay a single amount at maturity depending on the final level of iShares FTSE China 25 Index Fund.

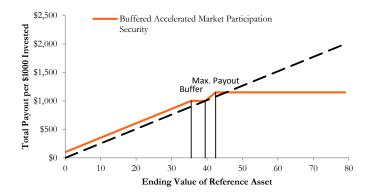
If on June 19, 2014 iShares FTSE China 25 Index Fund's share price is higher than \$39.48, but lower than \$42.44, the notes pay a return equal to the percentage increase in iShares FTSE China 25 Index Fund multiplied by 2.0, up to a cap of 15.00%. If on June 19, 2014 the refe is below \$39.48 but not below \$35.53, investors receive \$1,000 face value per note. If iShares FTSE China 25 Index Fund's share price on June 19, 2014 is lower than \$35.53, investors receive face value per note reduced by the amount the reference asset is below \$35.53 as a percent of the initial level, \$39.48.

Valuation

This product can be valued as a combination of a note from HSBC, one short out-of-themoney put option, two long at-the-money call options, and two short out-of-the-money call options. For reasonable valuation inputs this note was worth \$958.74 when it was issued on December 24, 2012 because the value of the options investors gave HSBC plus the interest investors would have received on HSBC's straight debt was worth \$41.26 more than the options investors received from HSBC.

There is no active secondary market for most structured products. Structured products, including this note, therefore are much less liquid than simple stocks, bonds, notes and mutual funds. Investors are likely to receive less than the structured product's estimated market value if they try to sell the structured product prior to maturity. Our valuations do not incorporate this relative lack of liquidity and therefore should be considered an upper bound on the value of the structured product.

Payoff Curve at Maturity



The payoff diagram shows the final payoff of this note given iShares FTSE China 25 Index Fund's share price (horizontal axis). For comparison, the dashed line shows the payoff if you invested in iShares FTSE China 25 Index Fund directly.

Related Research

Research Papers:

www.slcg.com/research.php

- "Are Structured Products Suitable for Retail Investors?" December 2006.
- *"Structured Products in the Aftermath of Lehman Brothers,"* November 2009.
- "What TiVo and JP Morgan Teach Us about Reverse Convertibles," June 2010.

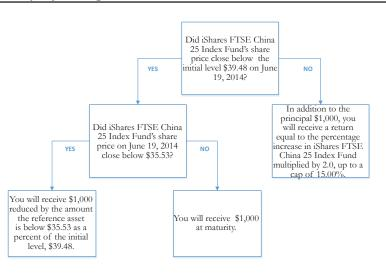
Tim Husson, Ph.D., Senior Financial Economist, SLCG (+1) 703.890.0743 TimHusson@slcg.com

FIND SLCG STRUCTURED PRODUCTS RESEARCH AT www.SLCG.com © 2012 SECURITIES LITIGATION & CONSULTING GROUP. ALL RIGHTS RESERVED. 3998 FAIR RIDGE DRIVE, SUITE 250, FAIRFAX, VA 22033 | MAIN (703) 246-9380 | INFO@SLCG.COM 100 WILSHIRE BLVD, SUITE 950, SANTA MONICA, CA 90401 | MAIN (310) 917-1075

Principal Payback Table

iShares FTSE China 25 Index Fund	Note Payoff
\$0.00	\$100.00
\$3.95	\$200.00
\$7.90	\$300.00
\$11.84	\$400.00
\$15.79	\$500.00
\$19.74	\$600.00
\$23.69	\$700.00
\$27.64	\$800.00
\$31.58	\$900.00
\$35.53	\$1,000.00
\$39.48	\$1,000.00
\$43.43	\$1,150.00
\$47.38	\$1,150.00
\$51.32	\$1,150.00
\$55.27	\$1,150.00
\$59.22	\$1,150.00

Maturity Payoff Diagram

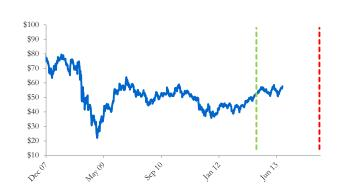


The contingent payoffs of this Buffered Accelerated Market Participation Security.

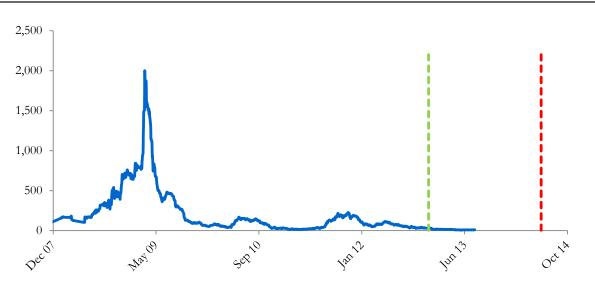
Analysis

This Buffered Accelerated Market Participation Security pays investors the increase in iShares FTSE China 25 Index Fund multiplied by 2.0 capped at 15.00%, but if iShares FTSE China 25 Index Fund declines over the term of the note, investors will suffer losses equal to the percentage decline in iShares FTSE China 25 Index Fund. In addition, investors bear the credit risk of HSBC. Investors purchasing this Buffered Accelerated Market Participation Security effectively sell at-the-money put and out-of-the-money call options to HSBC, buy at-the-money call options, and a zero-coupon note from HSBC. This Buffered Accelerated Market value of the options investors received from HSBC equals the market value of the options investors received from HSBC equals the market value of the straight debt.

HSBC's Stock Price

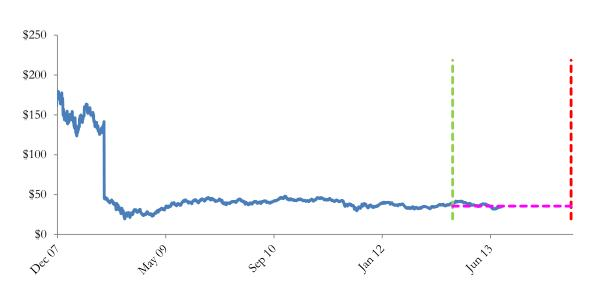


The graph above shows the adjusted closing price of the issuer HSBC for the past several years. The stock price of the issuer is an indication of the financial strength of HSBC. The adjusted price shown above incorporates any stock split, reverse stock split, etc.



Credit default swap (CDS) rates are the market price that investors require to bear credit risk of an issuer such as HSBC. CDS rates are usually given in basis points (bps). One basis point equals 0.01%. Higher CDS rates reflect bigher perceived credit risk, bigher required yields, and therefore lower market value of HSBC's debt, including outstanding Buffered Accelerated Market Participation Security. Fluctuations in HSBC's CDS rate impact the market value of the notes in the secondary market.

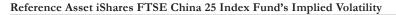


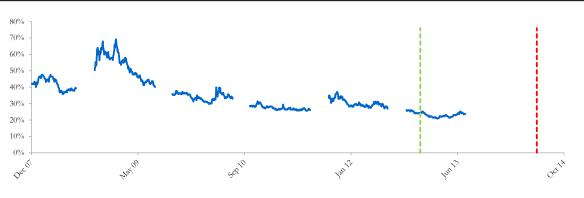


The graph above shows the bistorical levels of iShares FTSE China 25 Index Fund for the past several years. The final payoff of this note is determined by iShares FTSE China 25 Index Fund's share price at maturity. Higher fluctuations in iShares FTSE China 25 Index Fund's share price correspond to a greater uncertainty in the final payout of this Buffered Accelerated Market Participation Security.

Realized Payoff

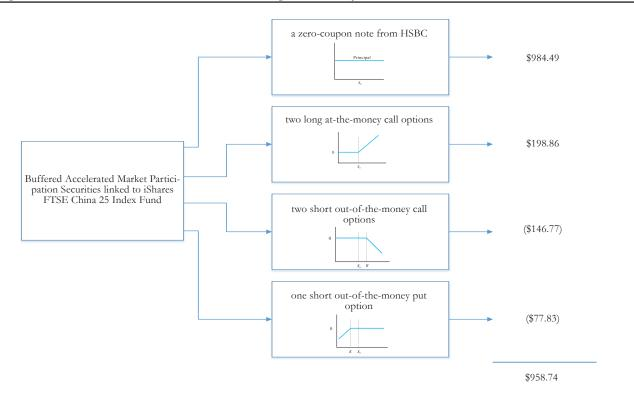
This product will mature on June 24, 2014.





The annualized implied volatility of iShares FTSE China 25 Index Fund on December 19, 2012 was 24.20%, meaning that options contracts on iShares FTSE China 25 Index Fund were trading at prices that reflect an expected annual volatility of 24.20%. The higher the implied volatility, the larger the expected fluctuations of iShares FTSE China 25 Index Fund's share price and of the Note's market value during the life of the Notes.

Decomposition of this Buffered Accelerated Market Participation Security



This note can be decomposed into different components, and each component can be valued separately. The chart above shows the value of each component of this Buffered Accelerated Market Participation Security.

- Delta measures the sensitivity of the price of the note to the iShares FTSE China 25 Index Fund's share price on December 19, 2012.
 CDS rates can be considered a measure of the probability that an issuer will default over a certain period of time and the likely loss given a default. The lower the CDS rate, the lower the default probability. CDS rate is given in basis points (1 basis point equals 0.01%), and is considered as a market premium, on top of the risk-free rate, that investors require to insure against a potential default.
 Fair price evaluation is based on the Black-Scholes model of the iShares FTSE China 25 Index Fund on December 19, 2012.
 Calculated payout at maturity is only an approximation, and may differ from actual payouts at maturity.
 Our evaluation does not include any transaction fees, broker commissions, or liquidity discounts on the notes.

©2012 Securities Litigation and Consulting Group. All Rights Reserved. This research report and its contents are for informational and educational purposes only. The views and opinions on this document are those of the authors and should not be considered investment advice. Decisions based on information obtained from this document are your sole responsibility, and before making any decision on the basis of this information, you should consider whether the information is appropriate in light of your particular investment needs, objectives and financial circumstances. Investors should seek financial advice regarding the suitability of investing in any securities or following any investment strategies.