

Structured Product Details

Name Trigger Yield Optimization Notes linked to Prudential Financial, Inc.

Issue Size	\$6.04 million
Issue Price	\$63.57
Term	12 Months
Annualized Coupon	7.30%
Pricing Date	May 26, 2011
Issue Date	May 31, 2011
Valuation Date	May 24, 2012
Maturity Date	May 31, 2012
Issuer	Deutsche Bank
CDS Rate	25.12 bps
Swap Rate	0.73%

Reference Asset	Prudential Financial, Inc.'s
Initial Level Trigger Price Conversion Price Dividend Rate Implied Volatility Delta <sup>1</sup>	stock \$63.57 \$50.86 \$47.33 1.79% 29.13% 0.42
Fair Price at Issue	\$61.73

CUSIP 25154W639 SEC Link www.scc.gov/Archives/edgar/data/1159508/000119312511154455/d424b2.htm

-18.86%

# Related Research

Realized Return

### Research Papers:

www.slcg.com/research.php

- "Are Structured Products Suitable for Retail Investors?" December 2006.
- "Structured Products in the Aftermath of Lehman Brothers," November 2009.
- "What TiVo and JP Morgan Teach Us about Reverse Convertibles," June 2010.

Mike Yan, Ph.D., Senior Financial Economist, SLCG (+1) 703.539.6780 MikeYan@slcg.com

# Trigger Yield Optimization Notes linked to Prudential Financial, Inc.

# Description

Report Prepared On: 04/29/13

Deutsche Bank issued \$6.04 million of Trigger Yield Optimization Notes linked to Prudential Financial, Inc. on May 31, 2011 at \$63.57 per note.

These notes are Deutsche Bank-branded single observation reverse convertibles. Single observation reverse convertibles pay periodic interest coupons and at maturity convert into shares of the reference security if the price of the reference security at the notes' maturity is below the trigger price determined when the notes were issued.

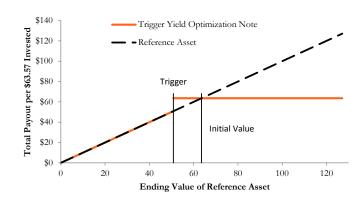
These 12-month notes pay monthly coupons at an annualized rate of 7.30%. In addition to the monthly coupons, on May 31, 2012 investors will receive the market value of one share of Prudential Financial, Inc.'s stock if on May 24, 2012 Prudential Financial, Inc.'s stock closes below \$50.86 (80% of Prudential Financial, Inc.'s stock price on May 26, 2011). Otherwise, investors will receive the \$63.57 face value per note.

# **Valuation**

This Deutsche Bank single observation reverse convertible linked to Prudential Financial, Inc.'s stock can be valued as a combination of a note from Deutsche Bank and a short European out-of-the-money cash-or-nothing binary put option, and a short European out-of-the-money put option on Prudential Financial, Inc.'s stock. For reasonable valuation inputs this note was worth \$61.73 per \$63.57 when it was issued on May 31, 2011 because investors were effectively being paid only \$4.01 for giving Deutsche Bank options which were worth \$5.84.

There is no active secondary market for most structured products. Structured products, including this note, therefore are much less liquid than simple stocks, bonds, notes and mutual funds. Investors are likely to receive less than the structured product's estimated market value if they try to sell the structured product prior to maturity. Our valuations do not incorporate this relative lack of liquidity and therefore should be considered an upper bound on the value of the structured product.

#### Payoff Curve at Maturity

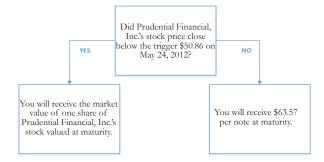


The payoff diagram shows the final payoff of this note given Prudential Financial, Inc.'s stock price (horizontal axis). For comparison, the dashed line shows the payoff if you invested in Prudential Financial, Inc.'s stock directly.

## Principal Payback Table

Prudential Finan- cial, Inc.'s Stock	Note Payoff
\$0.00	\$0.00
\$6.36	\$6.36
\$12.71	\$12.71
\$19.07	\$19.07
\$25.43	\$25.43
\$31.79	\$31.79
\$38.14	\$38.14
\$44.50	\$44.50
\$50.86	\$63.57
\$57.21	\$63.57
\$63.57	\$63.57
\$69.93	\$63.57
\$76.28	\$63.57
\$82.64	\$63.57
\$89.00	\$63.57
\$95.36	\$63.57

# Maturity Payoff Diagram



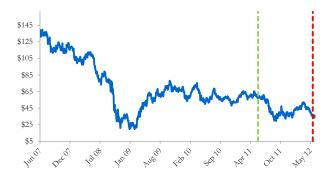
The contingent payoffs of this Trigger Yield Optimization Note.

# **Analysis**

This single observation reverse convertible's 7.30% coupon rate is higher than the yield Deutsche Bank paid on its straight debt but, in addition to Deutsche Bank's credit risk, investors bear the risk that they will receive shares of Prudential Financial, Inc.'s stock when those shares are worth substantially less than the face value of the note at maturity.

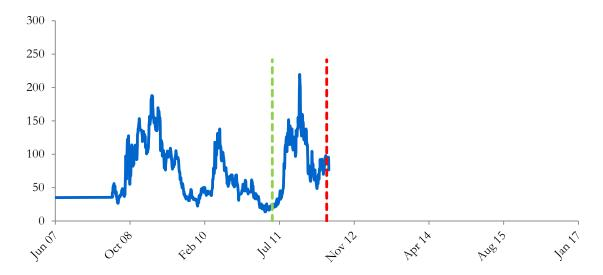
Investors purchasing these reverse convertibles effectively sell put options to Deutsche Bank and post the note's issue price as collateral to secure satisfaction of the investors' obligations under the option contracts. Deutsche Bank pays investors a "coupon" that is part payment for the put options and part interest on the investors' posted collateral. This reverse convertible is fairly priced if and only if the difference between the reverse convertible's "coupon rate" and interest paid on Deutsche Bank's straight debt equals the value of the put option investors are giving to Deutsche Bank. Whether this reverse convertible is suitable or not is identically equivalent to whether selling put options on the reference stock at the option premium being round. reference stock at the option premium being paid by Deutsche Bank was suitable for the investor.

## Deutsche Bank's Stock Price



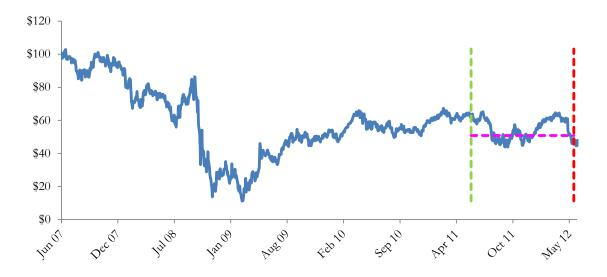
The graph above shows the adjusted closing price of the issuer Deutsche Bank for the past several years. The stock price of the issuer is an indication of the financial strength of Deutsche Bank. The adjusted price shown above incorporates any stock split, reverse stock split, etc.

# Deutsche Bank's CDS Rate



Credit default swap (CDS) rates are the market price that investors require to bear credit risk of an issuer such as Deutsche Bank. CDS rates are usually given in basis points (bps). One basis point equals 0.01%. Higher CDS rates reflect higher perceived credit risk, higher required yields, and therefore lower market value of Deutsche Bank's debt, including outstanding Trigger Yield Optimization Note. Fluctuations in Deutsche Bank's CDS rate impact the market value of the notes in the secondary market.

#### Prudential Financial, Inc.'s Stock Price

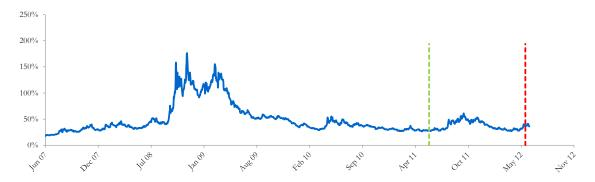


The graph above shows the historical levels of Prudential Financial, Inc.'s stock for the past several years. The final payoff of this note is determined by Prudential Financial, Inc.'s stock price at maturity. Higher fluctuations in Prudential Financial, Inc.'s stock price correspond to a greater uncertainty in the final payout of this Trigger Yield Optimization Note.

## Realized Payoff

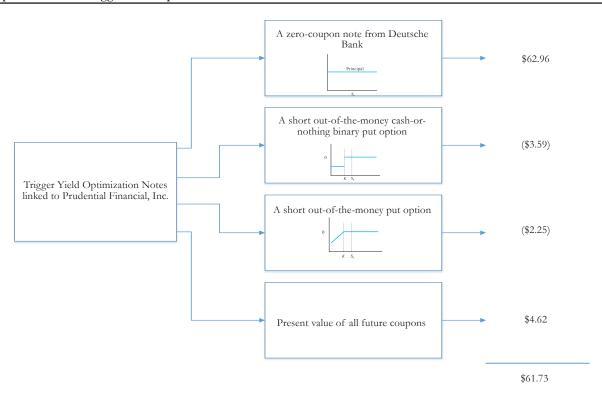
This note matured on May 31, 2012 and investors received \$47.33 per note (or equal to the value of one share of Prudential Financial, Inc. stock's closing price on May 24, 2012).

# Reference Asset Prudential Financial, Inc.'s Stock's Implied Volatility



The annualized implied volatility of Prudential Financial, Inc.'s stock on May 26, 2011 was 29.13%, meaning that options contracts on Prudential Financial, Inc.'s stock were trading at prices that reflect an expected annual volatility of 29.13%. The higher the implied volatility, the larger the expected fluctuations of Prudential Financial, Inc.'s stock price and of the Note's market value during the life of the Notes.

## Decomposition of this Trigger Yield Optimization Note



This note can be decomposed into different components, and each component can be valued separately. The chart above shows the value of each component of this Trigger Yield Optimization Note.

- 1. Delta measures the sensitivity of the price of the note to the Prudential Financial, Inc.'s stock price on May 26, 2011.

  2. CDS rates can be considered a measure of the probability that an issuer will default over a certain period of time and the likely loss given a default. The lower the CDS rate, the lower the default probability. CDS rate is given in basis points (1 basis point equals 0.01%), and is considered as a market premium, on top of the risk-free rate, that investors require to insure against a potential default.

  3. Fair price evaluation is based on the Black-Scholes model of the Prudential Financial, Inc.'s stock on May 26, 2011.

  4. Calculated payout at maturity is only an approximation, and may differ from actual payouts at maturity.

  5. Our evaluation does not include any transaction fees, broker commissions, or liquidity discounts on the notes.