

Structured Product Details

Name Reverse Convertible Notes linked to Cliff Natural Resources Inc

 Issue Size
 \$330,000

 Issue Price
 \$1,000

 Term
 3 Months

 Annualized Coupon
 20.00%

Pricing DateJune 25, 2012Issue DateJune 28, 2012Valuation DateSeptember 25, 2012Maturity DateSeptember 28, 2012

IssuerBarclaysCDS Rate85.04 bpsSwap Rate0.46%

Reference Asset

Cliff Natural Resources
Inc's stock

Initial Level \$45.58
Conversion Price \$38.96
Trigger Price \$34.12
Dividend Rate Implied Volatility
Delta¹ 50.39%

Fair Price at Issue \$970.41 Realized Return -33.26%

CUSIP 06741JH69 SEC Link www.sec.gov/Archives/edgar/ data/312070/000119312512283649/ 373143d424b2.htm

Related Research

Research Papers:

www.slcg.com/research.php

- "Are Structured Products Suitable for Retail Investors?" December 2006.
- "Structured Products in the Aftermath of Lehman Brothers," November 2009.
- 'What TiVo and JP Morgan Teach Us about Reverse Convertibles," June 2010.

Reverse Convertible Notes linked to Cliff Natural Resources Inc

Description

Report Prepared On: 10/29/12

Barclays issued \$330,000 of Reverse Convertible Notes linked to Cliff Natural Resources Inc on June 28, 2012 at \$1,000 per note.

These notes are Barclays-branded reverse convertibles. Reverse convertibles pay periodic interest coupons and at maturity convert into shares of the reference security if the price of the reference stock at the notes' maturity is below its price when the notes were issued and had closed below a specified "trigger" during the term of the notes.

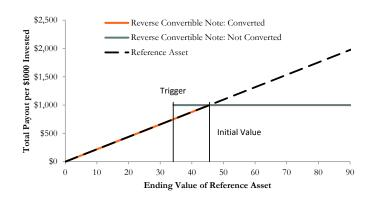
These 3-month notes pay monthly coupons at an annualized rate of 20.00%. In addition to the monthly coupons, at maturity on September 28, 2012 investors will receive the market value of 21.94 shares of Cliff Natural Resources Inc's stock if on September 25, 2012 Cliff Natural Resources Inc's stock price closes below \$45.58 (Cliff Natural Resources Inc's stock price on June 25, 2012) and had ever closed at or below \$34.12 during the term of the notes. Otherwise, investors will receive the \$1,000 face value per note.

Valuation

This Barclays reverse convertible linked to Cliff Natural Resources Inc's stock can be valued as a combination of a note from Barclays and a short down-and-in, at-the-money put option on Cliff Natural Resources Inc's stock. For reasonable valuation inputs this note was worth \$970.41 per \$1,000 when it was issued on June 28, 2012 because investors were effectively being paid only \$46.63 for giving Barclays an option which was worth \$76.21.

There is no active secondary market for most structured products. Structured products, including this note, therefore are much less liquid than simple stocks, bonds, notes and mutual funds. Investors are likely to receive less than the structured product's estimated market value if they try to sell the structured product prior to maturity. Our valuations do not incorporate this relative lack of liquidity and therefore should be considered an upper bound on the value of the structured product.

Payoff Curve at Maturity



The payoff diagram shows the final payoff of this note given Cliff Natural Resources Inc's stock price (horizontal axis). For comparison, the dashed line shows the payoff if you invested in Cliff Natural Resources Inc's stock directly.

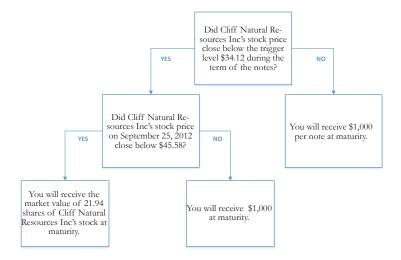
Geng Deng, Ph.D., FRM

Director, SLCG (+1) 703.890.0741 GengDeng@slcg.com

Principal Payback Table

Cliff Natural Resources Inc's Stock	Converted Note Payoff	Non-Con- verted Note Payoff
\$0.00	\$0.00	
\$4.56	\$100.00	
\$9.12	\$200.00	
\$13.67	\$300.00	
\$18.23	\$400.00	
\$22.79	\$500.00	
\$27.35	\$600.00	
\$31.91	\$700.00	
\$36.46	\$800.00	\$1,000.00
\$41.02	\$900.00	\$1,000.00
\$45.58	\$1,000.00	\$1,000.00
\$50.14	\$1,000.00	\$1,000.00
\$54.70	\$1,000.00	\$1,000.00
\$59.25	\$1,000.00	\$1,000.00
\$63.81	\$1,000.00	\$1,000.00
\$68.37	\$1,000.00	\$1,000.00

Maturity Payoff Diagram



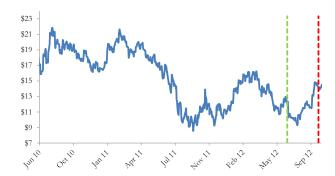
The contingent payoffs of this Reverse Convertible Note.

Analysis

This reverse convertible's 20.00% coupon rate is higher than the yield Barclays paid on its straight debt but, in addition to Barclays's credit risk, investors bear the risk that they will receive shares of Cliff Natural Resources Inc's stock when they are worth substantially less than the face value of the note at maturity.

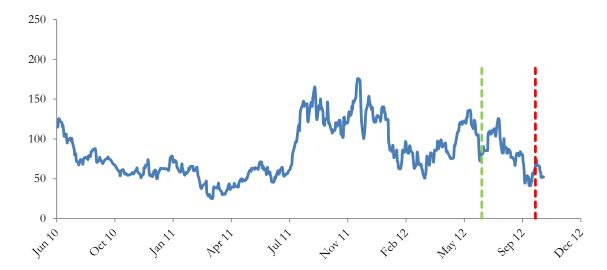
Investors purchasing reverse convertibles effectively sell put options to Barclays and post the note's issue price as collateral to secure satisfaction of the investors' obligations under the option contracts. Barclays pays investors a "coupon" that is part payment for the put options and part interest on the investors' posted collateral. This reverse convertible is fairly priced if and only if the excess of the reverse convertible's "coupon rate" above the interest Barclays pays on its straight debt equals the value of the put option investors are giving to Barclays. Whether the reverse convertible is suitable or not is equivalent to whether selling put options on the reference stock at the option premium being paid by Barclays was suitable for the investor.

Barclays's Stock Price



The graph above shows the adjusted closing price of the issuer Barclays for the past several years. The stock price of the issuer is an indication of the financial strength of Barclays. The adjusted price shown above incorporates any stock split, reverse stock split, etc.

Barclays's CDS Rate



Credit default swap (CDS) rates are the market price that investors require to bear credit risk of an issuer such as Barclays. CDS rates are usually given in basis points (bps). One basis point equals 0.01%. Higher CDS rates reflect higher perceived credit risk, higher required yields, and therefore lower market value of Barclays's debt, including outstanding Reverse Convertible Note. Fluctuations in Barclays's CDS rate impact the market value of the notes in the secondary market.

Cliff Natural Resources Inc's Stock Price

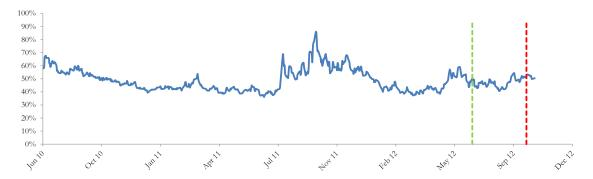


The graph above shows the historical levels of Cliff Natural Resources Inc's stock for the past several years. The final payoff of this note is determined by Cliff Natural Resources Inc's stock price at maturity. Higher fluctuations in Cliff Natural Resources Inc's stock price correspond to a greater uncertainty in the final payout of this Reverse Convertible Note.

Realized Payoff

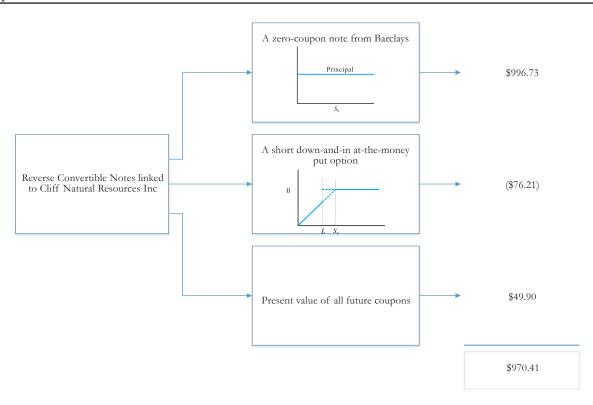
This note matured on September 28, 2012 and investors received \$854.76 per note (or equal to the value of 21.94 shares of Cliff Natural Resources Inc stock's closing price on September 25, 2012).

Reference Asset Cliff Natural Resources Inc's Stock's Implied Volatility



The annualized implied volatility of Cliff Natural Resources Inc's stock on June 25, 2012 was 50.39%, meaning that options contracts on Cliff Natural Resources Inc's stock were trading at prices that reflect an expected annual volatility of 50.39%. The higher the implied volatility, the larger the expected fluctuations of Cliff Natural Resources Inc's stock price and of the Note's market value during the life of the Notes.

Decomposition of this Reverse Convertible Note



This note can be decomposed into different components, and each component can be valued separately. The chart above shows the value of each component of this Reverse Convertible Note.

- 1. Delta measures the sensitivity of the price of the note to the Cliff Natural Resources Inc's stock price on June 25, 2012.

 2. CDS rates can be considered a measure of the probability that an issuer will default over a certain period of time and the likely loss given a default. The lower the CDS rate, the lower the default probability. CDS rate is given in basis points (1 basis point equals 0.01%), and is considered as a market premium, on top of the risk-free rate, that investors require to insure against a potential default.

 3. Fair price evaluation is based on the Black-Scholes model of the Cliff Natural Resources Inc's stock on June 25, 2012.

 4. Calculated payout at maturity is only an approximation, and may differ from actual payouts at maturity.

 5. Our evaluation does not include any transaction fees, broker commissions, or liquidity discounts on the notes.