

### **Structured Product Details**

Name SuperTrack Notes linked to the iShares MSCI Brazil Index Fund

 $\begin{tabular}{lll} \textbf{Issue Size} & \$1.00 \text{ million} \\ \textbf{Issue Price} & \$1,000 \\ \textbf{Term} & 13 \text{ Months} \\ \textbf{Annualized Coupon} & 0.00\% \\ \end{tabular}$ 

 Pricing Date
 March 26, 2010

 Issue Date
 March 31, 2010

 Valuation Date
 April 26, 2011

 Maturity Date
 April 29, 2011

IssuerBarclaysCDS Rate45.76 bpsSwap Rate0.93%

Reference Asset iShares MSCI Brazil Index
Initial Level \$70.41
Dividend Rate 3.79%
Implied Volatility 32.84%
Delta<sup>1</sup> 0.74

**Fair Price at Issue** \$927.11 **Realized Return** 24.83%

CUSIP 06740JR28 SEC Link www.sec.gov/Archives/edgar/ data/312070/000119312510071714/d424b2.htm

## Related Research

#### Research Papers:

www.slcg.com/research.php

- "Are Structured Products Suitable for Retail Investors?" December 2006.
- "Structured Products in the Aftermath of Lehman Brothers," November 2009.
- 'What TiVo and JP Morgan Teach Us about Reverse Convertibles," June 2010.

Tim Dulaney, Ph.D., Senior Financial Economist, SLCG (+1) 703.539.6777 TimDulaney@slcg.com

# SuperTrack Notes linked to the iShares MSCI Brazil Index Fund

# Description

Report Prepared On: 11/01/12

Barclays issued \$1.00 million of SuperTrack Notes linked to the iShares MSCI Brazil Index Fund on March 31, 2010 at \$1,000 per note.

These notes are Barclays-branded PLUS securities that do not pay periodic coupons, but instead pay a single amount at maturity depending on iShares MSCI Brazil Index fund's share price at maturity.

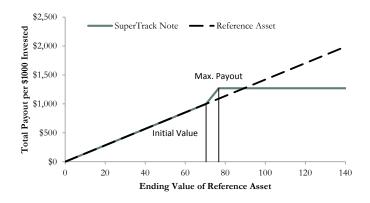
If iShares MSCI Brazil Index fund's share price on April 26, 2011 is higher than \$70.41, but lower than \$76.76, the notes pay a return equal to the percentage increase in iShares MSCI Brazil Index fund multiplied by 3.0. If on April 26, 2011 iShares MSCI Brazil Index fund's share price is above the \$76.76, the notes pay the maximum payout of \$1,270.50. If on April 26, 2011 iShares MSCI Brazil Index fund's share price is below \$70.41, investors receive the face value per note reduced by the percentage decline in the reference asset. The notes will pay nothing at maturity if the reference asset declines to zero.

# Valuation

This note can be valued as a combination of a note from Barclays, a short at-the-money put option, three long at-the-money call options, and three short out-of-the-money call options. The short at-the-money put option exposes investors to any decline in iShares MSCI Brazil Index fund. The three short out-of-the-money call options has the strike price of \$76.76, and limits the maximum return of the notes beyond the cap level. For reasonable valuation inputs this note was worth \$927.11 when it was issued on March 31, 2010 because the value of the options investors gave Barclays plus the interest investors would have received on Barclays's straight debt was worth \$72.89 more than the call options investors received from Barclays.

There is no active secondary market for most structured products. Structured products, including this note, therefore are much less liquid than simple stocks, bonds, notes and mutual funds. Investors are likely to receive less than the structured product's estimated market value if they try to sell the structured product prior to maturity. Our valuations do not incorporate this relative lack of liquidity and therefore should be considered an upper bound on the value of the structured product.

#### Payoff Curve at Maturity

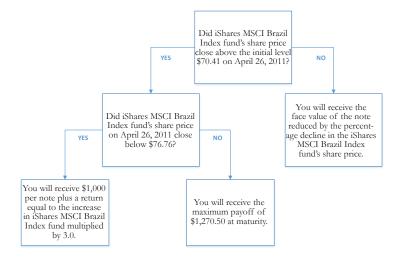


The payoff diagram shows the final payoff of this note given iShares MSCI Brazil Index fund's share price (horizontal axis). For comparison, the dashed line shows the payoff if you invested in iShares MSCI Brazil Index fund directly.

#### Principal Payback Table

iShares MSCI Brazil Index fund	Note Payoff
\$0.00	\$0.00
\$7.04	\$100.00
\$14.08	\$200.00
\$21.12	\$300.00
\$28.16	\$400.00
\$35.21	\$500.00
\$42.25	\$600.00
\$49.29	\$700.00
\$56.33	\$800.00
\$63.37	\$900.00
\$70.41	\$1,000.00
\$77.45	\$1,270.50
\$84.49	\$1,270.50
\$91.53	\$1,270.50
\$98.57	\$1,270.50
\$105.62	\$1,270.50

#### Maturity Payoff Diagram

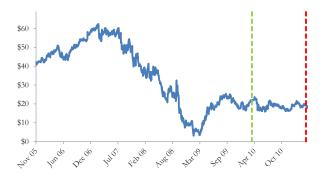


The contingent payoffs of this SuperTrack Note.

# **Analysis**

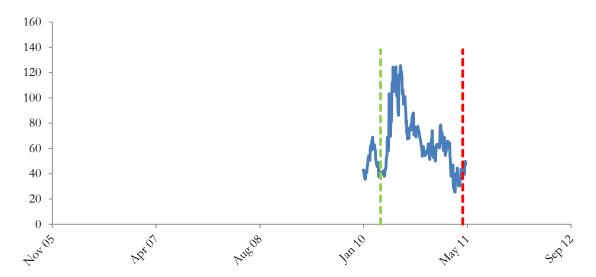
This SuperTrack Note pays investors the increase in iShares MSCI Brazil Index fund multiplied by 3.0 capped at 27.05%, but if iShares MSCI Brazil Index fund declines over the term of the note, investors will suffer losses equal to the percentage decline in iShares MSCI Brazil Index fund. In addition, investors bear the credit risk of Barclays. Investors purchasing this SuperTrack Note effectively sell at-the-money put and out-of-the-money call options to Barclays, buy at-the-money call options, and a zero-coupon note from Barclays. This SuperTrack Note is fairly priced if and only if the market value of the options investors received from Barclays equals the market value of the options investors gave Barclays plus the interest investors would have received on Barclays's straight debt.

# Barclays's Stock Price



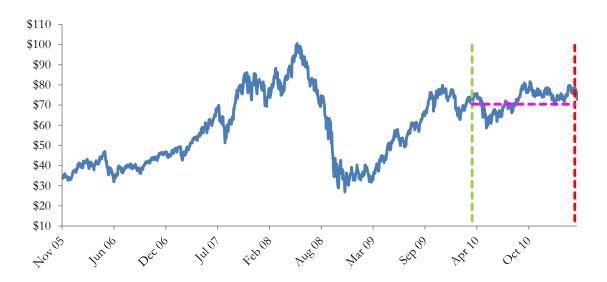
The graph above shows the adjusted closing price of the issuer Barclays for the past several years. The stock price of the issuer is an indication of the financial strength of Barclays. The adjusted price shown above incorporates any stock split, reverse stock split, etc.

## Barclays's CDS Rate



Credit default swap (CDS) rates are the market price that investors require to bear credit risk of an issuer such as Barclays. CDS rates are usually given in basis points (bps). One basis point equals 0.01%. Higher CDS rates reflect higher perceived credit risk, higher required yields, and therefore lower market value of Barclays's debt, including outstanding SuperTrack Note. Fluctuations in Barclays's CDS rate impact the market value of the notes in the secondary market.

#### iShares MSCI Brazil Index fund's Share Price

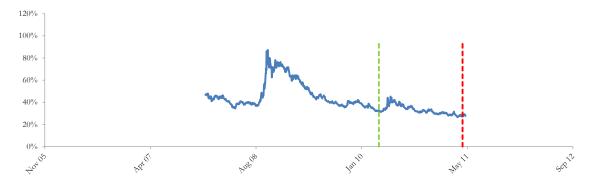


The graph above shows the historical levels of iShares MSCI Brazil Index fund for the past several years. The final payoff of this note is determined by iShares MSCI Brazil Index fund's share price at maturity. Higher fluctuations in iShares MSCI Brazil Index fund's share price correspond to a greater uncertainty in the final payout of this SuperTrack Note.

#### Realized Payoff

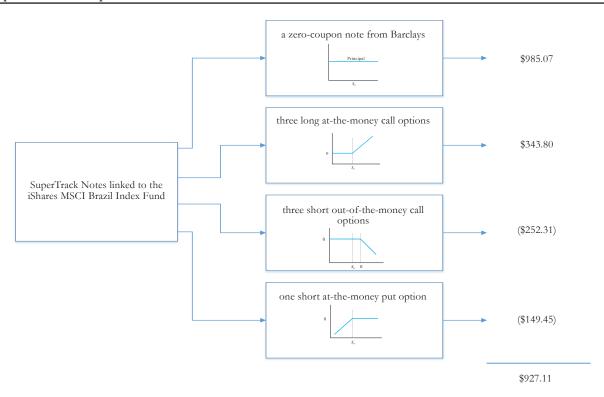
This note matured on April 29, 2011 and investors received \$1,270.50 per note.

#### Reference Asset iShares MSCI Brazil Index fund's Implied Volatility



The annualized implied volatility of iShares MSCI Brazil Index fund on March 26, 2010 was 32.84%, meaning that options contracts on iShares MSCI Brazil Index fund were trading at prices that reflect an expected annual volatility of 32.84%. The higher the implied volatility, the larger the expected fluctuations of iShares MSCI Brazil Index fund's share price and of the Note's market value during the life of the Notes.

#### Decomposition of this SuperTrack Note



This note can be decomposed into different components, and each component can be valued separately. The chart above shows the value of each component of this SuperTrack Note.

- 1. Delta measures the sensitivity of the price of the note to the iShares MSCI Brazil Index fund's share price on March 26, 2010.

  2. CDS rates can be considered a measure of the probability that an issuer will default over a certain period of time and the likely loss given a default. The lower the CDS rate, the lower the default probability. CDS rate is given in basis points (1 basis point equals 0.01%), and is considered as a market premium, on top of the risk-free rate, that investors require to insure against a potential default.

  3. Fair price evaluation is based on the Black-Scholes model of the iShares MSCI Brazil Index fund on March 26, 2010.

  4. Calculated payout at maturity is only an approximation, and may differ from actual payouts at maturity.

  5. Our evaluation does not include any transaction fees, broker commissions, or liquidity discounts on the notes.