Structured Products Research Report

Report Prepared On: 10/25/12

Structured Product Details

Issue Size

Name ELKS linked to YAHOO! Inc.

\$5.24 million

-7.09%

17317U501

www.sec.gov/Archives/edgar/ data/831001/000131828111000121/ps_11-012797.htm

Issue Price	\$10	
Term	6 Months	
Annualized Coupon	9.50%	
immumzeu Goupon	7.3076	
Pricing Date	May 19, 2011	
Issue Date	May 25, 2011	
Valuation Date	November 21, 2011	
Maturity Date	November 25, 2011	
Issuer	Citigroup	
CDS Rate		
	26.12 bps	
Swap Rate	0.41%	
Reference Asset	Yahoo! Inc.'s stock	
Initial Level	\$16.35	
Conversion Price	\$14.99	
Trigger Price	\$13.08	
Dividend Rate	0.00%	
Implied Volatility	36.08%	
Delta ¹	0.43	
Fair Price at Issue	\$9.59	

Related Research

Realized Return

CUSIP

SEC Link

Research Papers:

www.slcg.com/research.php

- "Are Structured Products Suitable for Retail Investors?" December 2006.
- "Structured Products in the Aftermath of Lehman Brothers," November 2009.
- "What TiVo and JP Morgan Teach Us about Reverse Convertibles," June 2010.

ELKS linked to YAHOO! Inc.

Description

Citigroup issued \$5.24 million of ELKS linked to YAHOO! Inc. on May 25, 2011 at \$10 per note.

These notes are Citigroup-branded reverse convertibles. These notes pay periodic interest coupons and at maturity convert into shares of Yahoo! Inc.'s stock, if the closing price of Yahoo! Inc.'s stock was ever below \$13.08 during the term of the notes. Similar securities are issued by other companies under different brand names.

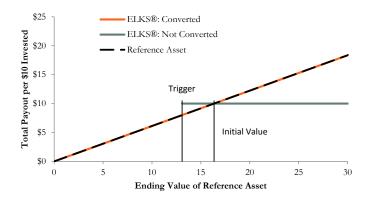
These 6-month notes pay monthly coupons at an annualized rate of 9.50%. In addition to the monthly coupons, at maturity on November 25, 2011 investors will receive the market value of 0.61 share of Yahoo! Inc.'s stock if during the term of the notes Yahoo! Inc.'s stock ever closed at or below \$13.08—80% of Yahoo! Inc.'s stock's \$16.35 closing price on May 19, 2011. Otherwise, investors will receive the \$10 face value per note. In either case, investors receive the final coupon payment at maturity.

Valuation

This Citigroup ELKS linked to YAHOO! Inc. can be valued as a combination of a note from Citigroup, a short down-and-in at-the-money put option, and a long down-and-in at-the-money call option on Yahoo! Inc.'s stock. For reasonable valuation inputs this note was worth \$9.59 per \$10 when issued on May 25, 2011 because investors were effectively being paid only \$0.44 for giving Citigroup options which were worth \$0.85.

There is no active secondary market for most structured products. Structured products, including this note, therefore are much less liquid than simple stocks, bonds, notes and mutual funds. Investors are likely to receive less than the structured product's estimated market value if they try to sell the structured product prior to maturity. Our valuations do not incorporate this relative lack of liquidity and therefore should be considered an upper bound on the value of the structured product.

Payoff Curve at Maturity



The payoff diagram shows the final payoff of this note given Yahoo! Inc.'s stock price (borizontal axis). For comparison, the dashed line shows the payoff if you invested in Yahoo! Inc.'s stock directly.

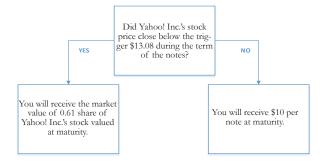
Tim Dulaney, Ph.D., Senior Financial Economist, SLCG (+1) 703.539.6777

(+1) /03.539.6/// TimDulaney@slcg.com

Principal Payback Table

Yahoo! Inc.'s Stock	Converted Note Payoff	Non-Con- verted Note Payoff
\$0.00	\$0.00	
\$1.64	\$1.00	
\$3.27	\$2.00	
\$4.91	\$3.00	
\$6.54	\$4.00	
\$8.18	\$5.00	
\$9.81	\$6.00	
\$11.45	\$7.00	
\$13.08	\$8.00	\$10.00
\$14.72	\$9.00	\$10.00
\$16.35	\$10.00	\$10.00
\$17.99	\$11.00	\$10.00
\$19.62	\$12.00	\$10.00
\$21.26	\$13.00	\$10.00
\$22.89	\$14.00	\$10.00
\$24.53	\$15.00	\$10.00

Maturity Payoff Diagram



The contingent payoffs of this ELKS.

Analysis

The 9.50% annualized coupon rate is higher than the yield Citigroup paid on its straight debt but, in addition to Citigroup's credit risk, investors bear the risk that, at maturity, they will receive shares of Yahoo! Inc.'s stock at precisely the time when these shares are worth substantially less than the face value of the note.

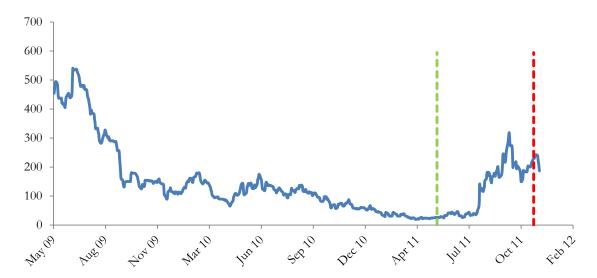
Investors purchasing ELKS effectively sell down-and-in put options to Citigroup, buy down-and-in call option, and post the note's issue price as collateral to secure satisfaction of the investors' obligations under the option contracts. Investors are compensated by Citigroup through "coupon" payments that represent partial payment for the premium difference of put and call options as well as interest on the investors' posted collateral. This ELKS is fairly priced if and only if the excess of the reverse convertible's "coupon rate" above the interest Citigroup pays on its straight debt equals the net value of the put and call options investors are exchanging with Citigroup. Whether the purchase of this ELKS is suitable or not is identically equivalent to whether selling put options on the reference asset at the option premium being paid by the brokerage firm was suitable for the investor in question.

Citigroup's Stock Price



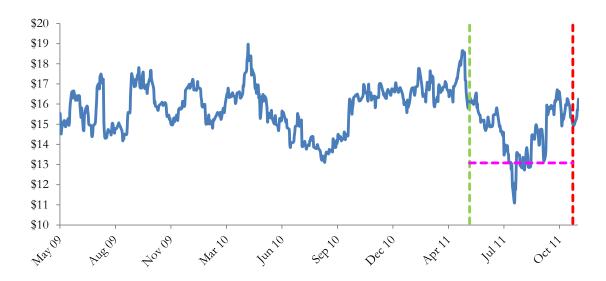
The graph above shows the adjusted closing price of the issuer Citigroup for the past several years. The stock price of the issuer is an indication of the financial strength of Citigroup. The adjusted price shown above incorporates any stock split, reverse stock split, etc.

Citigroup's CDS Rate



Credit default swap (CDS) rates are the market price that investors require to bear credit risk of an issuer such as Citigroup. CDS rates are usually given in basis points (bps). One basis point equals 0.01%. Higher CDS rates reflect higher perceived credit risk, higher required yields, and therefore lower market value of Citigroup's debt, including outstanding ELKS. Fluctuations in Citigroup's CDS rate impact the market value of the notes in the secondary market.

Yahoo! Inc.'s Stock Price

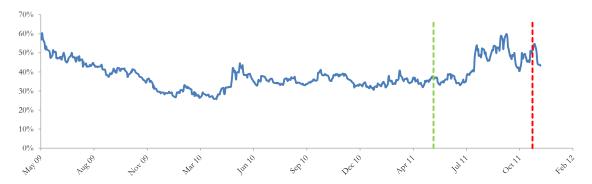


The graph above shows the historical levels of Yahoo! Inc.'s stock for the past several years. The final payoff of this note is determined by Yahoo! Inc.'s stock price at maturity. Higher fluctuations in Yahoo! Inc.'s stock price correspond to a greater uncertainty in the final payout of this ELKS.

Realized Payoff

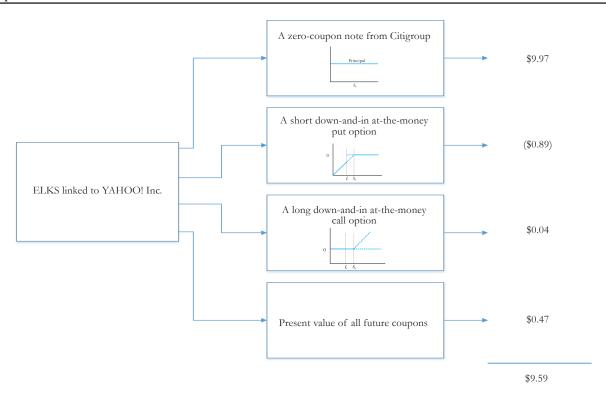
This note matured on November 25, 2011 and investors received \$9.17 per note (or equal to the value of 0.61 share of Yahoo! Inc. stock's closing price on November 21, 2011).

Reference Asset Yahoo! Inc.'s Stock's Implied Volatility



The annualized implied volatility of Yaboo! Inc.'s stock on May 19, 2011 was 36.08%, meaning that options contracts on Yaboo! Inc.'s stock were trading at prices that reflect an expected annual volatility of 36.08%. The higher the implied volatility, the larger the expected fluctuations of Yaboo! Inc.'s stock price and of the Note's market value during the life of the Notes.

Decomposition of this ELKS



This note can be decomposed into different components, and each component can be valued separately. The chart above shows the value of each component of this ELKS.

- Delta measures the sensitivity of the price of the note to the Yahoo! Inc.'s stock price on May 19, 2011.
 CDS rates can be considered a measure of the probability that an issuer will default over a certain period of time and the likely loss given a default. The lower the CDS rate, the lower the default probability. CDS rate is given in basis points (1 basis point equals 0.01%), and is considered as a market premium, on top of the risk-free rate, that investors require to insure against a potential default.
 Fair price evaluation is based on the Black-Scholes model of the Yahoo! Inc.'s stock on May 19, 2011.
 Calculated payout at maturity is only an approximation, and may differ from actual payouts at maturity.
 Our evaluation does not include any transaction fees, broker commissions, or liquidity discounts on the notes.